AmeriHealth Caritas VIP Care Program Overview

A Quick Guide to Understanding the AmeriHealth Caritas VIP Care Plan





Model of Care (MOC)

A Quick Guide on the Model of Care



Model of Care Annual Training Requirement



AmeriHealth Caritas VIP Care is a type of Medicare Advantage plan known as a Dual Eligible Special Needs Plan (D-SNP), meaning we only enroll individuals who are entitled to both Medicare and medical assistance from a state plan under Medicaid.

As a D-SNP, AmeriHealth Caritas VIP Care, is required by the Centers for Medicare and Medicaid Services (CMS) to provide annual training of its Model of Care (MOC) and providers who care for our beneficiaries are required to complete and attest to receiving this training.

Model of Care Annual Training Requirement



Providers may receive training in the following ways:

- In person from a training seminar or a Network Management Account Executive.
- Access an online interactive Model of Care training module on our website, <u>www.amerihealthcaritasvipcare.com</u>, under the Provider Training and Education link.
- Review faxed Model of Care training materials.
- Receive or request printed Model of Care training materials by calling your Provider Network Management Account Executive.

Providers may attest to completing the training through the online attestation form found at: https://www.surveymonkey.com/r/amerihealthcaritasvipcaremoc

What Is the Model of Care?



The Model of Care (MOC):

- Provides the basic framework under which our D-SNP will meet the needs of each of our enrollees.
- Is a vital quality improvement tool and integral component for ensuring that the unique needs of each enrollee are identified and addressed through our care management practices.
- Provides the foundation for promoting D-SNP quality, care management, and care coordination processes.

What Is the Model of Care? – Simplified



The Model of Care is AmeriHealth Caritas VIP Care's Model of how we Care for our Dual Eligible members.

Model of Care — Why AmeriHealth Caritas VIP Care Was Created



The D-SNP, AmeriHealth Caritas VIP Care, was created to offer Medicare and Medicaid eligible beneficiaries the opportunity to receive coordinated benefits in order to more efficiently and effectively manage their care.

The goals of this plan are to:

- Improve health outcomes.
- Keep beneficiaries in the community.
- Provide enhanced benefits in addition to Medicare and Medicaid benefits.

How is this accomplished?

Through the Model of Care.



Why the Model of Care is Necessary?



- There are approximately 12 million dual eligibles in the United States.
- They are more sick and frail than the general Medicare population.

Population	Percent of Population	Percent of Dollars Spent
Medicare	21%	31%
Medicaid	15%	39%

Reference: https://kaiserfamilyfoundation.files.wordpress.com/2013/01/8353.pdf

Model of Care - How Medicare-Medicaid (Dual) Eligibles Are Different from the General Medicare Population



They are:

- Three times more likely to live with a disabling condition.
- More likely to have greater limitations in activities of daily living (ADLs), such as bathing and dressing.
- More likely to suffer from cognitive impairment and mental disorders.
- Indicated to have higher rates of pulmonary disease, diabetes, stroke and Alzheimer's disease.
- More likely to need in-home care providers, plus a range of doctors and other health and social services, due to these high health needs.

Model of Care — Outlining the High Volume = High-Cost Issue in the Dual-Eligible Population



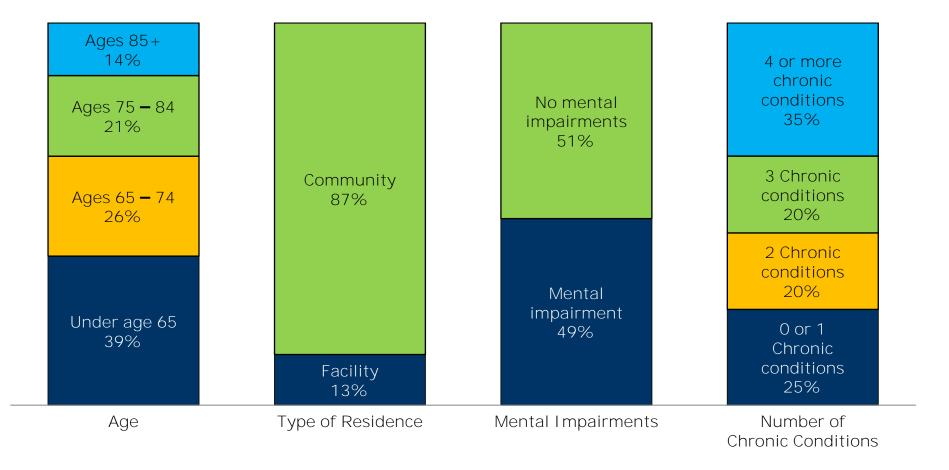


Issues in the dual-eligible population that increase costs include:

- Frequent emergency room (ER) visits.
- Readmissions to hospital.
- Long-term skilled nursing facility stays.
- Poor medication adherence.

Model of Care — Why Dual Eligibles Are Special-Needs Members





Note: Mental impairments were defined as Alzheimer's disease, dementia,

depression, bipolar, schizophrenia or mental retardation.

Source: Kaiser Family Foundation analysis of the Medicare Current Beneficiary Survey, 2008.

Building the Model of Care Interdisciplinary Care Team



An integral part of the MOC is building an Interdisciplinary Care Team (ICT). This begins with the development of AmeriHealth Caritas VIP Care *Care Team*. Both the providers and members have access to this team which helps members modify their behavior and how they access health care.

The AmeriHealth Caritas VIP Care *Care Team* includes:

- ✓ Care Connectors
- ✓ Concierge Team
- ✓ Care Managers



AmeriHealth Caritas VIP Care *Care Team* Roles & Responsibilities





Care Connectors/Concierge Team

All Customer Service Functions:

Schedule and remind members of appointments.

Remind members during gaps in care.

Support member education.

Link member to health and social service systems.

Coach for behavior change and condition management education.

Help with basic navigation, such as shopping and transportation.

Triage urgent needs.



Care Manager

All Clinical Functions:

Perform Health Risk Assessments.

Assist in the development of individual Care Plans (ICP).

Participate on the Integrated Care Team (ICT)

Communicate with PCPs to share information, coordinate care and promote timely treatment.

Coach for behavior change and condition management education.

Coordinate transitions.

Work together to support the member

How the Care Team Help Members



The Care Team understands the most common diagnosis is poverty.

- Help address limited resources in all aspects of a member's life that will impact medical care and costs.
- Build trusted relationships.
- Monitor changes in condition.
- Advocate for the member.
- Overcome barriers to better adherence to medication and self-care regimes.

The Care Team knows that transitions of care are major events.

• The Care Team is involved in assisting the member and the provider with managing the details across settings to prevent readmissions.

The Care Team knows that caregiver involvement is critical.

• The Care Team helps identify capable resources (such as friends, family and agencies) who can provide members with better care and the Care Team with a more objective perspective.

Continuing to Build the Model of Care ICT



The ICT is crafted to serve the individual needs of each member by collaborating/communicating to develop and update ICP and by managing medical, cognitive and psychosocial needs of members. The team is completed by including the AmeriHealth Caritas VIP Care *Care Team* along with the following, if applicable:

- The member.
- The primary care provider or medical home.
- Health plan nurses, medical directors and pharmacists.
- Physical and behavioral health specialists.
- Home health care providers.
- Social workers.
- Community mental health workers.
- Physical, speech and occupational therapy providers.
- Others who play an important role in their care family members, friends, pastor, etc.

ICT and the Primary Care Provider/Medical Home's Roles AmeriHealth Caritas



The primary care provider/medical home is the main provider responsible for overseeing the overall care of the member. The key responsibilities of this role include:

- Helping members determine which services they need.
- Connecting members to the appropriate services.
- Serving as a central communication point for the member's care.
- Reviewing the plan of care sent by AmeriHealth Caritas VIP Care.
- Providing feedback to AmeriHealth Caritas VIP Care.

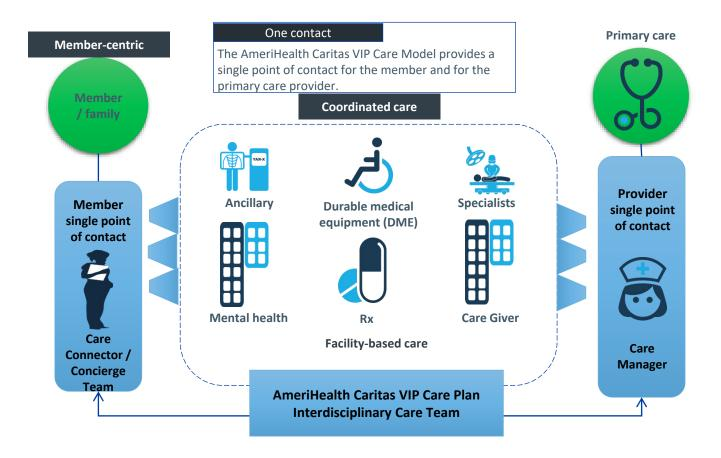
Model of Care — Plan Implementation Overview



- 1. Each member enrolls with a primary care provider/medical home.
- 2. The Health Risk Assessment (HRA) will be completed by the members on the phone with a care manager. The assessment is used to collect member information regarding:
 - Physical and behavioral health history.
 - Preventive care.
 - Level of activity.
 - Medication use.
- 3. An Individual Care Plan is developed which includes care and support from health care providers, community agencies and service organizations.
- 4. The Integrated Care Team coordinates and arranges care for the member as needed.
- 5. The care manager will contact each member annually to encourage them to update the HRA.

Model of Care — How the Model of Care Creates a Single Point of Contact for the Member and Primary Care Physician to Achieve Coordinated Care





ICT:

- Member.
- PCP.
- Specialists
- Medical director.
- Care manager/ CHW.
- Member/family.
- Housing coordinator.
- Pharmacist.
- Behavioral health.
- Other community agencies.

Model of Care – Other Components





Model of Care — A Model of Care Success Story



"Ms. Smith" is a single woman in her 70's who lives independently in an apartment building. She has been a member since early 2015. Her main health concerns are anxiety, atrial fibrillation, and alcohol abuse.

Ms. Smith has no close family members but does have a few friends. When the plan's nurse Care Manager (CM) first began working with this member, the member was drinking to the point of having black outs out on a daily basis. The alcohol abuse was aggravating member's heart condition. In addition, the member had received a letter that she was in danger of being evicted from her building due to her behaviors. In just six months, Ms. Smith experienced 10 trips to the hospital Emergency Department and four inpatient hospitalizations. The member's providers were becoming frustrated because they were not able to help her improve her health.

Model of Care — The Vision of How the Model of Care Should Work



How did the Care Manager help:

- She reached out to her several times each week to discuss the negative health effects of the member's heavy drinking, and provide emotional support.
- She consulted and collaborated with an internal Social Worker CM to provide additional help for the member with her addiction and other Behavioral Health issues.
- The Social Worker CM partnered with the CM to provide support to the member when the member's usual CM was not available.

Model of Care — The Results of the Model of Care



After several months, we saw positive results. The member:

- Began to go to AA meetings and seeing her therapist on a regular basis.
- Stopped drinking all-together and was participating in and enjoying activities again.
- Started going to the gym several times a week and traveled to the shore to sit on the beach and relax.
- Began to pay closer attention to eating a healthy diet as well.
- Did not need to go to the Emergency Department and had no inpatient admissions for more than 6 months.

Model of Care — Living the Mission of the Model of Care



The CM continued to build rapport and check in with the member periodically, but the member had few health needs during her time of recovery. Member often stated how much she appreciated the calls and how she felt so much better just talking with the CM and sharing her life issue. Ms. Smith stated it meant a lot knowing that someone cared.

Model of Care — Continuing to Living the Mission of the Model of Care



Continuing management of our members:

- More recently, Ms. Smith did have a relapse in her alcohol abuse and she again experienced negative physical effects that brought her to the ER and have an inpatient admission.
- Her SW CM reached out to her and member felt comfortable to share her relapse and how she was feeling about her recent life events.
- Upon CM's advice and support, member increased her visits with her BH therapist and
 was willing to recommit to a healthier lifestyle as well as to explore alternative
 treatments for her anxiety, such as meditation.
- After several weeks had passed the CM spoke with Ms. Smith. She had not relapsed and was keeping up with all of her medical appointments and health practices.

Through the consistent and supportive communication with the Care Managers, Ms. Smith was able to quickly reverse her relapse and return to a more healthy lifestyle.

Eligibility

A Quick Guide to Understanding the AmeriHealth Caritas VIP Care Member Eligibility



Member Eligibility – Requirements



Members are eligible to enroll in AmeriHealth Caritas VIP Care if they are:

- Entitled to Medicare Part A, and enrolled in Medicare Part B.
- Live in our service area which includes the all counties <u>except</u>: Philadelphia, Delaware, Chester, Montgomery, and Bucks counties.
- Enrolled in the Pennsylvania Medical Assistance program.



However, individuals with end-stage renal disease (ESRD) generally are not eligible to enroll in AmeriHealth Caritas VIP Care unless the individual meets exceptions to ESRD eligibility rules outlined in Chapter 2, Section 20.2, of the CMS Medicare Managed Care Manual.

Member Eligibility – Medicare Savings Program



Some individuals can get help from the state in paying their Medicare premiums. In some cases, Medicare Savings Programs may also pay Medicare Part A (Hospital Insurance) and Medicare Part B (Medical Insurance) deductibles, coinsurance, and copayments if certain conditions are met.

AmeriHealth Caritas VIP Care covers individuals who are in the following programs:

Eligibility Category	Coverage	Pays For
Qualified Medicare Beneficiary (QMB)	Medicare <u>without</u> full Medicaid	Helps pay for Part A & B premium and deductibles, coinsurance, and copayments.
Qualified Medicare Beneficiary Plus (QMB+)	Medicare <u>with</u> full Medicaid	
Full Benefit Dual Eligible (FBDE)	Medicare <u>with</u> full Medicaid	
Specified Low-Income Medicare Beneficiary Plus (SLMB+)	Medicare <u>with</u> full Medicaid	Helps pay for Part B premiums only.

Member Eligibility — Why Verifying Member Eligibility Is Critical for Providers and Members



Since members can change plans quarterly, providers should verify the eligibility of their patients at each encounter. Some key benefits to checking members' eligibility are:

- Ensuring the member is seeing the appropriate provider.
- Reducing claim issues because you are sending the claim to the right plan.



Member Eligibility — Three Ways to Verify Member Eligibility

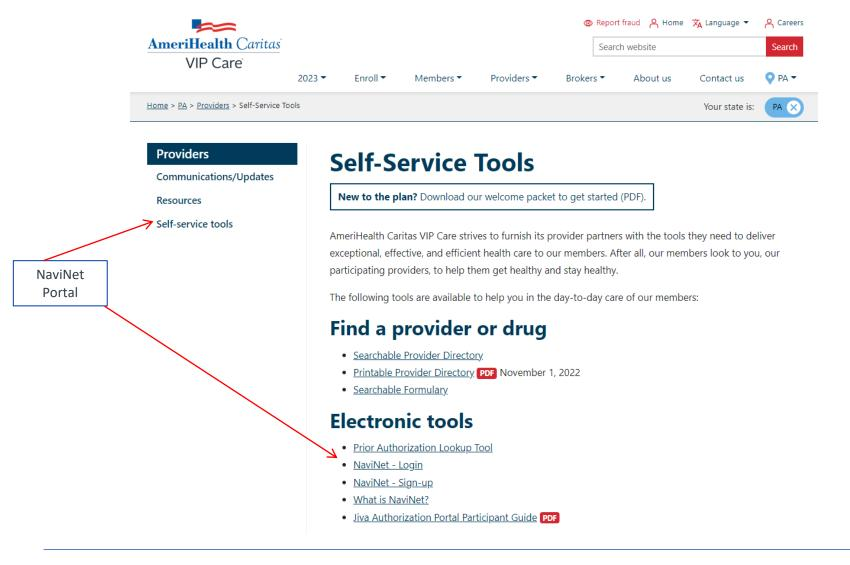


Providers can verify members' eligibility by:

- Calling Provider Services at 1-800-521-6007.
- Visiting our website at <u>www.amerihealthcaritasvipcare.com</u> and accessing NaviNet.
- Using the member identification card. However, a member's ID card is not a guarantee of eligibility.

Member Eligibility — Using NaviNet to Verify Eligibility (Log on directly or from the AmeriHealth Caritas VIP Care Provider Page)



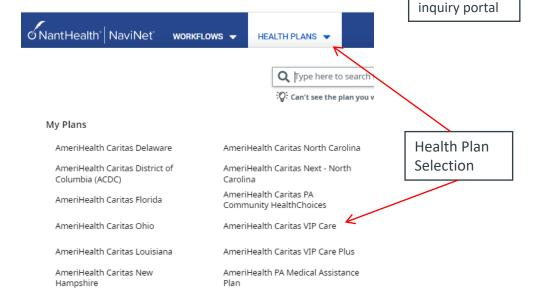


Member Eligibility — Using NaviNet to Verify Eligibility



Once in NaviNet:

- Select AmeriHealth Caritas VIP Care from the Health Plans drop down menu.
- Access Eligibility and Benefits Inquiry from the menu on the left-hand side of the AmeriHealth Caritas VIP Care landing page.



Workflows for this Plan

Eligibility and Benefits Inquiry

Claim Status Inquiry

Claim Submission

Report Inquiry

Provider Directory

Pre-Authorization Management

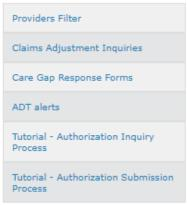
Forms & Dashboards

AmeriHealth Caritas VIP Care

Training Videos

Eligibility and

benefits



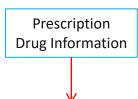
Member Eligibility — Using NaviNet to Verify Eligibility (NaviNet Health Plan Member Eligibility and Benefits Inquiry Page)



o NantHealth NaviNet workflows HEALTH PLANS
⟨ Back to AmeriHealth Caritas VIP Care Eligibility & Benefits: AmeriHealth Caritas VIP Care
Eligibility and Benefits: Patient Search
Medicaid is the payer of last resort. To be considered for payment, any claim submission must include a valid EOB or evidence of non-coverage from any and all other insurance plans under which the member is currently insured.
You may enter the member ID #, contract #, social security #, Medicaid ID #, Medicare ID # or HICN # in the Member ID field.
Search by Member ID
Member ID
——————————————————————————————————————
Search by Name
Last Name First Name ———
Date of Birth mm/dd/yyyy
Date Of Service
12/27/2022

Member Eligibility — Member ID Card





Health Plan Contact and Claim Filing Information





Member Name

<Member Name>

Member ID# <123456789>

Health Plan (80840) 7427051066

MEMBER CANNOT BE CHARGED

Cost sharing/copays: \$0 for doctor visits and hospital stays

H4227-002

AmeriHealth Caritas VIP Care (HMO-SNP)



Prescription Drug Info: RX BIN 019587 RX PCN 06110000



Members: Call Member Services at 1-866-533-5490 (TTY 711) or visit our website at www.amerihealthcaritasvipcare.com/pa.

Providers: Call 1-800-521-6007 DO NOT bill Original Medicare.

Submit Claims To: Processing Center P.O. Box 7143 London, KY 40742-7143 www.amerihealthcaritasvipcare.com/pa

Pharmacists: RX ID is the Member ID

For Pharmacy Benefit Information: Members call: 1-866-429-8918 Pharmacies call: 1-866-543-2657

Submit Prescription Claims To: PerformRx/AmeriHealth Caritas VIP Care P.O. Box 516 Essington, PA 19029

Coverage by AmeriHealth First.

Member Information - including no balance billing notice.

Member Eligibility — Helpful Tips



The following is a list of helpful tips to keep in mind when determining a member's eligibility:

- Obtain the Pennsylvania Medicaid card or other Community Health Choices plan ID card for secondary payment.
- AmeriHealth Caritas VIP Care is not a Medicare supplement.
- Verify eligibility before each visit Dual eligible beneficiaries are in a Special Enrollment class and can change plans more frequently than non-duals.
- Make sure the correct primary care physician (PCP) is listed on the member's identification card.



D-SNP Benefits

A Quick Guide to Understanding the AmeriHealth Caritas VIP Care D-SNP Benefits



Benefits — AmeriHealth Caritas VIP Care Benefits Overview



AmeriHealth Caritas VIP Care provides coverage for:

- Medicare Parts A and B.
- Medicare Part D prescription drug benefits.
- > Supplemental benefits.
- ➤ Coordination of the care of members who are receiving Medicaid benefits from the state.

Benefits — Medicare vs. Medicaid: Which Program Pays for Which Service?



Plan name	Medicare Parts A and B	Medicare Part D	Medicaid
Medicaid Pennsylvania Department of Human Services Medical Assistance	N/A	N/A	
Medicare Advantage			Not applicable for non-dual-eligible Medicare beneficiaries
			For Dual Eligible beneficiaries - Pennsylvania Medical Assistance
Dual-eligible special needs plans (D-SNP) AmeriHealth Caritas VIP Care			Pennsylvania Medical Assistance or Community Health Choices

Benefits — Medicare Part A and B Benefits*



- Ambulance services.
- Cardiac and pulmonary rehabilitation services.
- Catastrophic coverage.
- Chiropractic care.
- Dental services.
- Diabetes program and supplies.
- Diagnostic tests, X-rays, lab services and radiology services.
- Doctor office visits
- Durable medical equipment.
- Emergency care.
- Hearing services.
- Home health care.
- Hospice initial consultation.
- Inpatient hospital care.
- Inpatient mental health care.
- LTC pharmacy.
- Mail order prescriptions.

- Out-of-network catastrophic coverage.
- Out-of-network catastrophic prescriptions.
- Out-of-network initial coverage.
- Outpatient mental health care.
- Outpatient prescription drugs.
- Outpatient rehabilitation.
- Outpatient services and surgery.
- Outpatient substance abuse care.
- Pharmacy.
- Podiatry.
- Preventive services and wellness education.
- Prosthetic devices.
- Skilled nursing facility services.
- Urgent care.

*Exceptions may apply, see provider manual for full list of benefits. Referral or prior authorization may be required.

Benefits — Supplemental Benefits



Dental services

Preventive dental:

- Oral exams: one every six months.
- Cleaning: one every six months.
- Fluoride treatment: one every six months.
- Dental X-rays: four every year.
- Unlimited.

Comprehensive dental:

- Non-routine services.
- \$3,000 every year.
- Coverage for minor restorations.
- Fillings, simple extractions, dentures, denture repairs, surgical extractions, oral surgery, periodontics, endodontics, crowns, and miniimplants.

Hearing services

- One routine hearing exam every year.
- Three hearing aid fittings every three years.
- 80 batteries per aid for non-rechargeable models every three years.
- \$1,500 allowance for hearing aids every three years.

Vision services

- Up to one supplemental routine eye exam every year.
- Up to one pair of eyeglasses or contact lenses every year \$350 limit.

Gym Benefit

 SilverSneakers® is a free fitness benefit which includes access to participating SilverSneakers fitness facilities, online wellness resources, and classes.

Benefits — Supplemental Benefits (Continued)



Telemedicine

- MDLive offers all members 24/7 access throughout the year to a participating doctor via telephone, desktop, or mobile device.
- Members can immediately have a medical or behavioral health consultation with a physician.

Transportation services

- Must be plan-approved location.
- Unlimited trips per year to a plan-approved location.
- Car, shuttle and van services include non-emergent transportation to doctor visits, preventive services, pharmacies and fitness centers.
- Authorization and scheduling rules apply.
- Members may call Member Services at 1-800-450-1166 or their care managers to arrange transportation.

Over the counter (OTC)

- Typically includes medicines or products that alleviate or treat injuries or illness.
- May use the benefit without a statement or documentation of a diagnosis from a medical provider.
- Up to \$310 every quarter.
- No rollover quarter to quarter.
- Member may fill out OTC Catalog or call Member Services at 1-800-450-1166 to order OTC products.

Podiatry Services

• Six routine foot care visits every year.

Benefits — Supplemental Benefits (Continued)



Meal Benefit and COVID-19 Meal Benefit

 14 meals/week for 4 weeks for qualified homebound members after discharge from an inpatient facility or a skilled nursing facility.

Worldwide Emergency/Urgent Coverage

\$50,000 combined annual maximum.

Additional Smoking and Tobacco Use Cessation

 Four additional face-to-face PCP visits for smoking/tobacco cessation annually.

Nurse Hotline

• If members are unable to reach their PCPs' offices, registered nurses are available 24 hours/7 days to assist members through the toll-free AmeriHealth Caritas VIP Care Nurse Call Line at 1-855-809-9199.



Benefits — Supplemental Benefits (Continued)



Care Team

The Care Team consists of Care Coordinators, Concierge Team, and Care Managers (nurses and social workers) trained to help members investigate and overcome barriers to achieve their health care goals. Outreach services include:

- Contacting members.
- Educating members.
- Calling providers.
- Calling pharmacies.
- Completing surveys and assessments to support special projects.

Providers may request CMT support directly by calling toll-free: 1-866-533-5490, 8 a.m. – 5 p.m., Monday through Friday.

Benefits — Additional Information





We are here to help our members find the services they need. Whether it is a Medicare or Medicaid covered service. Additionally, even if it is a non-covered service our Care Team can assist members in locating the service at a reduced or no cost.

For additional information on benefits, please refer to the Member's Summary of Benefits, Member Evidence of Coverage, Provider Manual or call Provider Services at 1-800-521-6007.

Coordination with Community Health Choices



Community HealthChoices (CHC) and how it works with AmeriHealth Caritas VIP Care

The Community HealthChoices (CHC) plan is designed for individuals 21 and older who:

Receive Medicaid-only coverage and receive or need Long-Term Services and Supports (LTSS).
 These Participants may reside in community-based settings or in private or county nursing facilities.

OR

 Receive both Medicare and Medicaid coverage (Dual Eligible). These Participants can include those with and without LTSS needs.

Those who receive both Medicare and Medicaid are eligible to enroll in a Dual Eligible Special Needs plan (D-SNP) which is a Medicare Advantage Plan that primarily or exclusively enrolls individuals who are enrolled in both Medicare and Medicaid. AmeriHealth Caritas VIP Care is a D-SNP, which is available to CHC members to enroll in. This may include Community Well Dual (CWD) participants and participants who are nursing facility ineligible (NFI) or not nursing facility clinically eligible (NFCE) but who have Medicare and Medicaid. Participants may choose a D-SNP that is aligned with the AmeriHealth Caritas CHC plan, unaligned with our CHC plan (another company's D-SNP) or remain in Medicare fee-for-service.

Coordination with Community Health Choices Cont.



The goal of AmeriHealth Caritas CHC and its companion D-SNP (AmeriHealth Caritas VIP Care) is to provide a coordinated experience from the perspective of Full Dual Eligible Participants who enroll in both. This includes but is not limited to:

- An integrated assessment and care coordination process that spans all Medicaid and Medicare services.
- Administrative integration to evolve over the life of CHC.
- AmeriHealth Caritas CHC cooperating fully with the Department of Human Services
 (DHS) and Centers for Medicare & Medicaid Services (CMS)in ongoing efforts to
 streamline administration of the two programs, which may include, but is not limited
 to, coordinated readiness reviews, monitoring, enrollment, Participant materials, and
 appeals processes.

Coordination with Community Health Choices Cont.



D-SNP Coordination with CHC

- AmeriHealth Caritas CHC (CHC Plan) will pay Medicare deductibles and coinsurance amounts relating to any Medicare-covered service for dual eligible participants not to exceed the contracted Plan rate. The CHC Plan will not be responsible for copayments or cost-sharing for Medicare Part D prescriptions.
- If no contracted CHC Plan rate exists or if the provider of the service is not in the CHC Plan provider network, the CHC Plan must pay deductibles and coinsurance up to the applicable Medical Assistance (MA) fee schedule rate for the service.
- For Medicare services that are not covered by MA or CHC, the CHC Plan must pay costsharing to the extent that the payment made under Medicare for the service and the payment made by the CHC Plan do not exceed eighty percent (80%) of the Medicareapproved amount.
- The CHC Plan, its subcontractors and providers are prohibited from balance billing participants for Medicare deductibles or coinsurance. The CHC Plan must provide a dual eligible participant access to Medicare products and services from the Medicare provider of his or her choice. The CHC Plan is responsible to pay any Medicare coinsurance and deductible amount, whether or not the Medicare provider is included in the CHC Plan's provider network and whether or not the Medicare provider has complied with the prior authorization requirements of the CHC Plan.

Prior Authorization/Organization Determination

A Quick Guide on the Importance and Process of Requesting a Prior Authorization/Organization Determination



Prior Authorizations — Benefits of Using Prior Authorizations



Prior authorization:

- Ensures the patient receives the right care for the right condition.
- Helps identify members who may not be engaged in the Care Management process.
- Provides a better picture for the Interdisciplinary Care Team, enabling them to develop/update comprehensive care plans.



Prior Authorization Lookup Tool



Use our Prior Authorization Lookup Tool to find out if a service needs prior authorization. It's as easy as 1, 2, 3:

- 1. Locate the Lookup Tool on our website under Provider > Resources > Prior Authorization.
- 2. Type a Current Procedural Terminology (CPT) code or a Healthcare Common Procedure Coding System (HCPCS) code in the space provided:

 Enter CPT/HCPCS code



Hit submit.

This tool provides general information for outpatient services performed by a participating provider. The following services always require prior authorization:

- Elective inpatient services.
- Urgent inpatient services.
- Services from a nonparticipating provider.

The results of this tool are not a guarantee of coverage or authorization. All results are subject to change in accordance with plan policies and procedures and the Provider Manual.

Prior Authorizations — Where to Submit Organization Determination Requests



Medical services (excluding certain radiology):

- Call the prior authorization line at 1-855-294-7046.
- Complete the one of the following forms found on our website and fax to 1-855-859-4111:
 - Prior Authorization Request Form
 - Skilled Nursing Facilities Prior Authorization Form
 - Clinical Review for Outlier Days to
 Original DRG Approval Request Form
 — To request outlier days beyond
 originally approved DRG
- You may also submit a prior authorization request via <u>NaviNet</u>.

Behavioral health services:

- Call 1-866-588-0219
- Complete one of the following forms and fax to 1-855-396-5750:
 - Behavioral Health Outpatient Treatment Request Form
 - Behavioral Health Clinical Fax Form
 - Neuropsychological and Psychological Testing Request Form

Prior Authorizations — Where to Submit Organization Determination Requests Cont.



Radiological Services:

For the following non-emergent outpatient radiological procedures contact National Imaging Associates, Inc. (NIA) at 1-800-424-4922 or visit www.radmd.com:

- CT/CTA
- CCTA
- MRI/MRA
- PFT Scan
- Myocardial Perfusion Imaging
- MUGA Scan

Pharmacy Services

For prescription drugs not found on our formulary, an exception can be requested by completing the following:

- Request for Medicare Prescription
 Drug Coverage Determination Form
- Request for Medicare Prescription
 Drug Coverage Determination Form –
 Online

Prior Authorizations - NaviNet Portal



AmeriHealth Caritas VIP Care

Workflows for this Plan

Eligibility and Benefits Inquiry

Claim Status Inquiry

Claim Submission

Report Inquiry

Provider Directory

Pre-Authorization Management

Forms & Dashboards

Preauthorization management portal

Training Videos

Providers Filter

Claims Adjustment Inquiries

Care Gap Response Forms

ADT alerts

Tutorial - Authorization Inquiry

Process

Tutorial - Authorization Submission Process

Prior Authorizations — Time Frames



- AmeriHealth Caritas VIP Care has up to fourteen (14) calendar days to complete a standard request for prior authorization and notify the provider of the organization determination.
- AmeriHealth Caritas VIP Care has seventy-two (72) hours to complete an expedited request.
- Once an authorization is processed, the AmeriHealth Caritas VIP Care provider will receive
 a phone call and a fax alerting him or her to the organization determination.
- Peer-to-peer process:
 - ✓ Preservice requests Must be requested during initial outreach by the Clinical Care Reviewer notifying the provider that the request is not meeting for medical necessity and will be pended to the Medical Director for determination. The peer to peer must occur before the whole or partial denial determination is rendered.
 - ✓ Inpatient requests
 - Anytime during the inpatient stay.
 - Within 5 business days of the verbal/faxed denial notification or up to 5 business days after the member's discharge date, whichever is later.
 - ✓ Retrospective requests Up to 5 business after a determination has been rendered.

Prior Authorizations — Organization Determination Process



- If the request is partially or fully denied, the member receives an Integrated Denial Notice from AmeriHealth Caritas VIP Care, alerting the member of his or her appeal rights. Providers will also receive this notice for informational purposes.
- Refer to chapters five (5) and six (6) of the AmeriHealth Caritas VIP Care Provider
 Manual or the Provider section on the AmeriHealth Caritas VIP Care website for more
 information.
- Please note Providers may NOT use the Advanced Beneficiary Notice of Noncoverage (ABN) Form CMS-R-131 with Medicare Advantage plans.

Prior Authorizations – How to Prevent Appeals



Many times, the appeal process can be prevented by doing the following:

- 1. Providing all supporting documentation at the time of request or upon our request for additional information before the allowed authorization timeframe (14 days or 72 hours) elapses.
- 2. Accept the request for a peer-to-peer review at the time it is offered. Please note, it will be scheduled for a later date.
- Provide updates to existing authorizations if the member's status changes, which may affect the original authorization.
- 4. For pharmacy authorizations respond to Requests for Information (RFI) within 24 or 72 hours of the date of receipt of the request depending on whether the request is urgent or standard, respectively.

Partial List of Services that Require Prior Authorization and/or Organization Determination*



- All out-of-network services (excluding emergency services).
- All inpatient hospital admissions, including medical, surgical, skilled nursing, and rehabilitation.
- Elective transfers for inpatient and/or outpatient services between acute care facilities.
- Inpatient services.
- Surgery.
- Surgical services that may be considered cosmetic.
- Transplants, including transplant evaluations.
- Certain outpatient diagnostic tests.
- Radiology outpatient services (authorized by NIA)
- Ambulance:
 - Elective/nonemergent air ambulance transportation.
 - Certain types of scheduled, nonemergency ambulance trips.
- Home health.
- Durable medical equipment (DME):
 - All DME rentals and rent-to-purchase items.
 - Purchase of all items in excess of \$500 in total allowable charges.
 - Prosthetics and orthotics in excess of \$500 in total allowable charges.
 - The purchase of all wheelchairs (motorized and manual) and all wheelchair accessories (components), regardless of cost per item.

- Cardiac and pulmonary rehabilitation.
- Speech therapy, occupational therapy, and physical therapy provided in home or outpatient setting, after the first visit, per therapy discipline/type.
- Medications: All infusion/injectable medications listed on the Medicare Professional Fee Schedule — infusion/injectable medications not listed on the Medicare Professional Fee Schedule are not covered.
- Pain management external infusion pumps, spinal cord neurostimulators, implantable infusion pumps, radiofrequency ablation, and injections/nerve blocks,
- Nutritional supplements.
- Hyperbaric oxygen.
- Religious Non-Medical Health Care Institutions (RNHCI).
- All "miscellaneous", "unlisted", or "not otherwise specified" codes.
- All services that may be considered experimental and/or investigational.

For services not typically covered under Medicare, providers must still request an organization determination.

* Exceptions apply. For a full list of services that require prior authorizations, please refer to the Provider Manual or call Care Management.

Services that do not require Prior Authorization



- Emergency Services.
- Women's Health Specialist Services (to provide women's routine and preventive health care services).
- Low-level plain films i.e. x-rays, etc.
- EKGs.
- Post Stabilization Services (in-network and out-of-network).
- Imaging procedures related to emergency room services, observation care and inpatient care.
- Laboratory services.
- Ultrasounds.

Claims

A Quick Guide on the Importance and Process of Handling Claims and Encounter Submissions



Claims — Benefits of Using Electronic Claims and Payment Options



- Electronic claim submission has been proven to significantly reduce costs. Claims are processed faster, so payments arrive faster.
- Electronic funds transfer (EFT) or Virtual Credit Card (VCC):
 - ✓ Cash flow advantages knowing payments will be made automatically on specific dates.
 - ✓ Eliminates lost, stolen, or delayed checks sent in the mail.
 - ✓ Decreases administrative costs and increases convenience with no trips to the bank to make deposits during office hours.
 - ✓ EFT allows you to keep your preferred banking partner.
 - ✓ Safe and secure.
 - ✓ Reduces paper.
 - ✓ It's FREE.

Claims — How to Sign Up for Electronic Claim Processing



AmeriHealth Caritas VIP Care partners with Change Healthcare to provide electronic claims submission.

- Claims can be submitted electronically through Change Healthcare, or another clearinghouse.
- Contact your Practice Management System Vendor or EDI clearinghouse to inform them that you wish to initiate electronic claim submissions to AmeriHealth Caritas VIP Care.
- Providers are not required to enroll with Change Healthcare to submit electronic claims if they are already using another EDI vendor to submit claims electronically.
- Change Healthcare's toll-free number is 1-877-363-3666.
- AmeriHealth Caritas VIP Care payer ID is 77062.

Claims — Direct Entry Claims Submissions



Providers can submit claims directly to Change Healthcare through WebConnect. This service provides two methods for submitting claims:

- Key them in manually or import batches of claims.
- There is no cost to manually key claims in using WebConnect, but claims must be entered one at a time.
- For practices with high claim volume batches of claims may be imported via WebConnect, but there is a one-time setup fee of \$300 for this service.
- Providers should call 1-877-667-1512 and follow the appropriate prompts or go to
 <u>Change Healthcare ConnectCenter</u> to enroll for direct submission. Change Healthcare will also provide information on their various electronic solutions, the requirements for connectivity, and setup instructions
- Providers may also access WebConnect from our website or NaviNet.

Electronic Payment Options



Change Healthcare is partnering with ECHO Health Inc. (ECHO Health), a leading innovator in electronic payment solutions, to offer more electronic payment options to our health care providers. You can select the payment method that best suits your accounts receivable workflow:

- Virtual Credit Card (VCC) ECHO Health offers virtual credit cards as an optional payment method. Virtual credit cards are randomly generated, temporary credit card numbers that are either faxed or mailed to providers for claims reimbursement. VCC payments have a number of advantages for providers:
 - ✓ You do not have to enroll or fill out multiple forms in order to receive VCC.
 - ✓ We will never request personal information, such as practice bank account information.
 - ✓ You can access your payment the day you receive the VCC.
 - ✓ Your office will receive either faxed or mailed VCC payments, each containing a VCC with a number unique to that payment transaction, an instruction page for processing, and a detailed Explanation of Payment /Remittance Advice (EOP/RA).

Normal transaction fees apply based on your merchant acquirer relationship. If you do not wish to receive your claim payments through VCC, you can opt out by contacting ECHO Health at 1-888-492-5579.

Electronic Payment Options - Continued



- Electronic funds transfers (EFT) allow you to receive your payments directly in the
 bank account you designate rather than receiving them by VCC or paper check. When
 you enroll in EFT, you will automatically receive electronic remittance advices (ERAs)
 for those payments. All generated ERAs and a detailed explanation of payment for
 each transaction will also be available on the ECHO provider portal
 (http://www.providerpayments.com Opens a new window). If you are new to EFT, you
 will need to enroll with ECHO Health for EFT from AmeriHealth Caritas VIP Care.
 - ✓ To sign up to receive EFT from AmeriHealth Caritas VIP Care, visit: https://enrollments.ECHOhealthinc.com/efteradirect/enroll Opens a new window. There is no fee for this service.
 - ✓ To sign up to receive EFT from all of your payers that process payments on the Settlement Advocate platform, visit https://enrollments.ECHOhealthinc.com
 Opens a new window A fee for this service may be required.
 - ✓ Please note: Payment will appear on your bank statement from PNC Bank and ECHO as "PNC ECHO."

Claims — How to Submit Paper Claims




Provider may submit new and corrected paper claims to:

AmeriHealth Caritas VIP Care Claims Processing Department P.O. Box 7143 London, KY 40742-7143

Medicaid-only services and appropriate secondary payments (such as part A/B deductible and coinsurance) should be sent to:

- Pennsylvania Medicaid Assistance or
- Community Health Choices if not aligned with the AmeriHealth Caritas CHC plan



Claims — Claims Processing Time Frames





- AmeriHealth Caritas VIP Care processes electronic claims in fourteen (14) calendar days and paper claims in thirty (30) calendar days.
- Providers have 365 days from the date of service to submit claims.
- Real-time claim status is available via NaviNet or by calling Provider Services at 1-800-521-6007.

Claims — Provider Claim Inquiry/Dispute



If an AmeriHealth Caritas VIP Care provider has an inquiry, such as claim status, or a dispute regarding the way a claim was processed or adjudicated, the provider should do one of the following:

- Call Provider Service to make a verbal inquiry and/or dispute.
- Complete the Claim Dispute form which is located on the AmeriHealth Caritas VIP Care Plan website under Provider > Resources > Claims and Billing.
- Send a written request instead of the Claim Dispute form, including the following:
 - ✓ Submitter contact information (name, phone number)
 - ✓ Provider information (name, phone number, NPI number, Tax ID number)
 - ✓ Member information (name, DOB, member ID number)
 - ✓ Claim information (claim number, DOS, billed amount)
 - ✓ Reason for dispute
 - ✓ Any documentation which supports your position that the plan's reimbursement is not correct.
- Disputes should be submitted within 180 days of the initial remittance advice to:

AmeriHealth Caritas VIP Care Claims Processing Department P.O. Box 7143 London, KY 40742-7143

Claims — Provider Claim Inquiry/Disputes Form





Provider Claim Dispute Form

A dispute is a request from a health care provider to change a decision made by AmeriHealth Caritas VIP Care related to claim payment or denial for services already provided. A provider dispute is not a pre-service appeal of a denied or reduced authorization for services or an administrative complaint.

A provider may dispute the claim within 180 days from the date of the denial or payment.

Submitter contact information	
Name (last, first):	Phone number:
Provider information	
Name (last, first):	Phone number:
NPI number:	Tax ID:
☐ I am an in-network provider	☐ I am an out-of-network provider
Member information	
Name (last, first):	Member date of birth:
Member ID:	
Claim information	
Claim number:	Billed amount: \$
Dates of services:	

Payment — Balance Billing Requirements



- Per Section 1902(n)(3)(B) of the Social Security Act, as modified by 4714 of the Balanced Budget Act of 1997, Medicare providers cannot collect Medicare Parts A and B deductibles, coinsurance, or copays from members enrolled as a Qualified Medicare Beneficiary (QMB).
- AmeriHealth Caritas VIP Care members will have no out-of-pocket responsibility for all Medicare services. Some traditional Medicaid services may require copayments, as determined by the state. Providers must accept payment for these services as payment in full and may not balance-bill the AmeriHealth Caritas VIP Care member.
- AmeriHealth Caritas VIP Care providers will have deductibles and coinsurance applied to payments.
- In the event of a balance from deductible or coinsurance, providers should submit appropriate claims to Pennsylvania Medical Assistance.
- Providers may also not bill for contractual disallowances and non-covered services (unless a prior written agreement was signed by the member and provider).
- All providers are encouraged to use the claims inquiry/disputes process to resolve any outstanding claims payment issues.

Report Suspected Fraud, Waste or Abuse



Providers who suspect that an AmeriHealth Caritas VIP Care provider, employee or member is committing fraud, waste or abuse should notify the AmeriHealth Caritas VIP Care Special Investigative Unit as follows:

By phone: 1-866-833-9718

By U.S. mail:

AmeriHealth Caritas VIP Care Special Investigative Unit 200 Stevens Drive Philadelphia, PA 19113

Reports may also be sent directly to the U.S. Department of Health and Human Services one of the following ways:

By calling 1-877-7SAFERX (772-3379)

Online at hhstips@oig.hhs.gov

Information may be left anonymously.

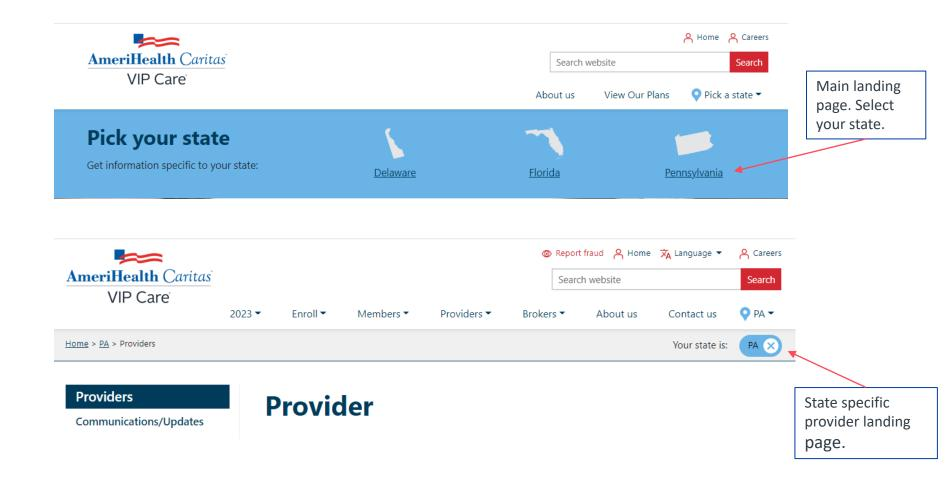
Provider Resources

A Quick Guide on Provider Resources



AmeriHealth Caritas VIP Care Website





Website Highlights



Available resources on the website:

- Provider Manual.
- Prior Authorization Lookup Tool.
- Searchable Provider Directory.
- Searchable Drug Formulary.
- Training Modules.
- Provider Communications.
- Forms.
- Provider Reference Guide.
- Link to NaviNet.
- And much more...

www.amerihealthcaritasvipcare.com

Provider Manual Highlights



- AmeriHealth Caritas VIP Care Overview
- Provider and Network Information
- Provision of Services
- Model of Care and Integrated Care Management
- Utilization Management
- Grievances, Appeals, and Fair Hearings
- Quality Assurance and Performance Improvement Program
- Cultural Competency Program and Requirements
- Behavioral Health Care

The complete Provider Manual can be found on the AmeriHealth Caritas VIP Care website at www.amerihealthcaritasvipcare.com under the Provider Communications link.

NaviNet Provider Portal Highlights



NaviNet is America's leading healthcare provider portal connecting over 40 health plans and 60% of the nation's physicians. NaviNet is not only used by AmeriHealth Caritas VIP Care, but also payers like Cigna and Aetna.

Through NaviNet providers can:

- Check claim status.
- Print copies of remittances.
- Check member eligibility.
- Enter authorization requests.
- Generate quality and care gap reports.

To sign up for NaviNet go to the link on our website or https://navinet.secure.force.com/

AmeriHealth Caritas VIP Care Reaching for 5 Stars

Quality Improvement Measures Identified by CMS Stars Program





What is the Star Initiative?



- In 2007 The Centers for Medicare and Medicaid Services (CMS) developed a quality and financial incentive program that rewards Medicare Advantage plans.
- The financial incentives must be used to improve members benefits and or reduce costs for members enrolled in the health plan.
- Star measures assess quality healthcare and plan responsiveness.
- Helps beneficiaries to easily compare plan performance and quality for Medicare Advantage plans.

How is the Star measure determined?



 There are 38 Star measures for Medicare Advantage plans (Part C) with prescription drug coverage (Part D).



- Each measure is rated on a scale of 1 to 5, with a 5 being the highest score.
- Some measures are weighted more heavily than others.
- A combined score gives the **Overall Star Measure** for the plan. More stars indicate better quality and performance for the types of services each plan offers:

5-star rating: Excellent

4-star rating: Above Average

3-star rating: Average

2-star rating: Below Average

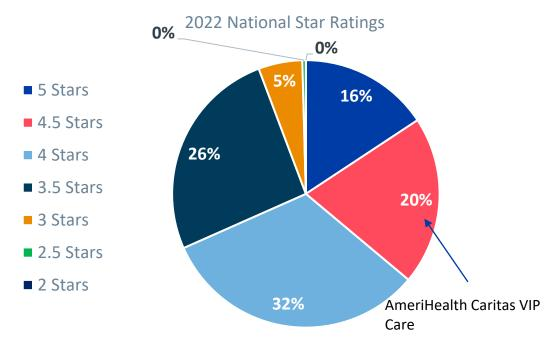
1-star rating: Poor

AmeriHealth Caritas VIP Care is a 4.5 Star Plan



AmeriHealth Caritas VIP Care is a 4.5 Star plan, but is striving to achieve a Five-Star Rating

Becoming a Five-Star plan is an incredibly prestigious achievement that only select health plans are awarded annually. Health plans that earn at least four stars qualify for federal bonus payments, which by law, must be returned to the beneficiary in the form of additional or enhanced benefits, such as reduced premiums or cost-sharing (e.g., copayments) or expanded coverage.



Increased Benefits



A higher Star ratings can benefit providers and members.

Benefits for providers may include:

- Greater focus on preventive care and early detection of disease.
- Better performance in provider incentive programs and shared savings programs.
- Potential for increased patient base (Five-Star Rating plans are granted a special enrollment period, allowing Medicare beneficiaries to enroll throughout the year).
- Improved relations with your patients and AmeriHealth Caritas VIP Care.

Benefits for members may include:

- Greater focus on preventive services for early detection of disease
- Greater focus on access to and quality of care
- Increased level of customer service
- Improved care coordination and health outcomes

What is measured (Part C)?



For plans covering **health services**, the overall rating is based on the quality of many medical/health care services that fall into 5 categories:

- Staying healthy: screening tests and vaccines. Includes whether members got various screening tests, vaccines, and other check-ups to help them stay healthy.
- Managing chronic (long-term) conditions: Includes how often members with certain conditions got recommended tests and treatments to help manage their condition.
- Member experience with the health plan: Includes member ratings of the plan.
- Member complaints and changes in the health plan's performance: Includes how often Medicare found problems with the plan and how often members had problems with the plan. Includes how much the plan's performance has improved (if at all) over time.
- Health plan customer service: Includes how well the plan handles member appeals.

What is measured (Part D)?



For plans covering **drug services**, the overall rating is based on the quality of prescription-related services that fall into 4 categories:

- Drug plan customer service: Includes how well the plan handles member appeals.
- Member complaints and changes in the drug plan's performance: Includes how often Medicare
 found problems with the plan and how often members had problems with the plan. Includes how
 much the plan's performance has improved (if at all) over time.
- Member experience with plan's drug services: Includes member ratings of the plan.
- **Drug safety and accuracy of drug pricing**: Includes how accurate the plan's pricing information is and how often members with certain medical conditions are prescribed drugs in a way that is safer and clinically recommended for their condition.

Where do the scores come from?



Many data sources are used to calculate the ratings for each measure:

- **HEDIS** = Health Care Effectiveness Data Information Set
- HOS = Health Outcomes Survey (member)
- CAHPS = Consumer Assessment of HealthCare Providers and Systems (member)
- **CMS Data Sources** = Eligibility, "Secret Shoppers" surveys / Notices
- IRE = Independent Review Entity
- **CTM** = Complaint Tracking Module
- PDE = Prescription Drug Event data
- Plan Reporting

What HEDIS Measures are in the Star Rating?



Star Measures	Source	Weight
Diabetes Care - Blood Sugar Controlled	HEDIS	3
Breast Cancer Screening	HEDIS	1
Colorectal Cancer Screening	HEDIS	1
Osteoporosis Management in Women who had a Fracture	HEDIS	1
Diabetes Care - Eye Exam	HEDIS	1
Diabetes Care - Kidney Disease Monitoring	HEDIS	1
Statin Therapy for Patients with Cardiovascular Disease	HEDIS	1
Care for Older Adults – Medication Review	HEDIS	1
Care for Older Adults – Pain Assessment	HEDIS	1
Controlling Blood Pressure	HEDIS	1
Medication Reconciliation Post-Discharge	HEDIS	1

What CAHPS Measures are in the Star Rating?



Star Measures	Source	Weight
Getting Needed Care	CAHPS	4
Getting Appointments and Care Quickly	CAHPS	4
Customer Service	CAHPS	4
Rating of Health Care Quality	CAHPS	4
Rating of Health Plan	CAHPS	4
Rating of Drug Plan	CHAPS	4
Getting Needed Prescription Drugs	CHAPS	4
Care Coordination	CAHPS	4
Annual Flu Vaccine	CAHPS	1

What Other Measures are in the Star Rating?



Star Measures	Source	Weight
Health Plan Quality Improvement	STARS	5
Drug Plan Quality Improvement	STARS	5
Complaints about the Health Plan	CTM	4
Complaints about the Drug Plan	CTM	4
Members Choosing to Leave the Plan	MBDSS	4
Plan Makes Timely Decisions about Appeals	IRE	4
Reviewing Appeals Decisions	IRE	4
Call Center - Foreign Language Interpreter and TTY Availability	Call Center Monitoring	4
Call Center - Foreign Language Interpreter and TTY Availability (drug plan)	Call Center Monitoring	4
Medication Adherence for Diabetes Medications	Prescription Drug Event Data	3
Medication Adherence for Hypertension (RAS antagonists)	Prescription Drug Event Data	3
Medication Adherence for Cholesterol (Statins)	Prescription Drug Event Data	3
Statin Use in Persons with Diabetes (SUPD)	Prescription Drug Event Data	3
Monitoring Physical Activity	HEDIS - HOS	1
Special Needs Plan (SNP) Care Management	Plan Reporting	1
Reducing the Risk of Falling	HEDIS - HOS	1
Improving Bladder Control	HEDIS - HOS	1
MPF Price Accuracy	MPF Pricing Files	1
MTM Program Completion Rate for CMR	Prescription Drug Event Data	1

Quality Metrics



HEDIS Incentive Program



HEDIS® Incentive Program



VIP Care

AmeriHealth Caritas VIP Care would like to remind you of our Healthcare Effectiveness Data and Information Set (HEDIS) Provider Intentive Program. This program provides compensation for reporting nonpayable CPT II codes, which help to satisfy HEDIS measures. AmeriHealth Caritas VIP Care is excited about our provider intentive program and will work with your practice so you can maximize your revenue while providing quality and cost-effective care to our members.

Thank you for your continued participation in our network and your commitment to our members. If you have any questions, please contact your Provider Network Management Account Executive or our Quality department at vipquality@amerihealthcaritas.com.

HEDIS measure - Care for Older Adults (COA) limit one per year, per member

Medication review.
 Functional status assessment.

Code	Туре	Description	Payment
1159F		Medication listed documented in medical record	
1160F	CPT II	+ (must be billed together) Review of all medications by a prescribing practitioner or clinical pharmacist and documented in the medical record	\$25.00
1125F	CPT II	Pain severity quantified, pain present	\$25.00
1126F	CPT II	Pain severity quantified, no pain present	\$25.00
1170F	CPT II	Functional status assessed	\$25.00

HEDIS measure — Controlling Blood Pressure (Must select two, one systolic and one diastolic.)

Code	Туре	Description	Payment
3074F	CPTII	Most recent systolic blood pressure less than 130 mm Hg	\$25.00
3075F	1075F CPT II Most recent systolic blood pressure 130 – 139 mm Hg		\$25.00
3077F	77F CPT II Most recent systolic blood pressure greater than or equal to 140 mm Hg		\$25.00
		+	
3078F	CPTII	Most recent diastolic blood pressure less than 80 mm Hg	\$25.00
3079F CPT II Most recent diastolic blood pressure 80 - 89 mm Hg \$25.0		\$25.00	
3080F	CPT II	Most recent diastolic blood pressure greater than or equal to 90 mm Hg	\$25.00

HEDIS measure — Hemoglobin A1c Control for Patients with Diabetes

Code	Туре	Description	Payment
3044F	CPT II	Most recent HbA1c is less than 7.0	\$25.00
3046F	CPTII	Most recent HbA1c is greater than 9.0	\$25.00
3051F	CPTII	Most recent HbA1c is equal to 7.0 - 7.9 (less than 8.0)	\$25.00
3052F	CPTII	Most recent HbA1c is 8.0 - less than or equal to 9.0	\$25.00

HEDIS measure - Medication Reconciliation Post-Discharge (within 30 days of any inpatient discharge)

Code	Туре	Description	Payment
1111F	CPT II	Discharge medications reconciled with the current medication list in outputient medical record.	\$25.00

www.amerihealthcaritasvipcare.com

HEDIS® Incentive Program

How do I participate?

Provide the qualifying services to eligible members during regularly scheduled office visits.

Or identify AmeriHealth Carinas VIP Care members on your panel who require one or more of the eligible services. See "How can I identify eligible members?" below for instructions on completing this step. Schedule appointments with the identified members, and provide the required eligible services.

Then submit a claim for the eligible services you provided with the appropriate CPT II codes (must bill a minimum of \$0.01) by following your normal claim submission process. It is that easy!

How can I identify eligible members?

Eligible members are easy to identify. Members due for eligible services may be identified in NaviNet by going to www.navinet.net and following the steps below:

Primary care providers (PCPs)

- Care gap reports: Highlight the Report Inquity option, then choose "Clinical Reports." Select the care gap report option available in the drop-down menu that best suits your needs.
- PCP performance report card: Highlight the Report. Inquity option, then choose "Administrative Reports." Select "PCP Performance Report Card" from the dropdown menu.

PCPs and other providers

- Member clinical summary: Highlight the Report Inquiry option, then choose "Member Clinical Summary."
 Reports." Select "Member Clinical Summary."
- Under the Eligibility and Benefits option, search for a member. If the member has a missing care gap, you will get a pop-up alert. The member's clinical summary report is also accessible here.

Alternatively, PCPs may receive monthly quality score cards in the mail, or providers can request a list from our Quality improvement department by phone at 1-215-937-8115 or by email at virguality@amerihealthcaritas.com.

How are the supplements paid out?

Incentive payments are based on each eligible service submitted on a claim. Payments will be remitted just like any other claim you submit.

Are there other benefits?

Yed Submitting the correct CPT II code helps inform us that you have provided the service and may decrease the need for us to request medical records to review for this information to satisfy HEDIS measures.

How are members engaged to seek these services?

AmeriHealth Carinas VIP Care members who need one or more of the eligible services may receive letters, recorded and live phone calls, and text reminders from the health plan encouraging them to contact their provider offices and schedule needed services.

Questions

If you have questions about this program, please contact your Provider Network Management Account Executive, Provider Services at 1-800-521-6007, or Quality Improvement = 1, 215, 337, 8115

Correct coding and submission of claims is the responsibility of the submitting provides. AmeriHealth Caritas VIP Care reserves the right to make changes to this program as any time and shall provide written notification of any changes.

www.amerihealthcaritasvipcare.com

Y0093_002-OTH-2141041-1



Quality Metrics – Medicare Stars Rating



As a Medicare Advantage (MA) plan, CMS measures the quality of the healthcare our members receive and how responsive our plan is through the Star Rating program. For the Stars rating our quality is measured through various sources:

- 1. Healthcare Effectiveness Data and Information Set (HEDIS) A comprehensive set of standardized performance measures designed to provide purchasers and consumers with the information they need for reliable comparison of health plan performance.
- 2. Consumer Assessment of Healthcare Provider and Systems (CAHPS) This CMS survey asks patients (or in some cases their families) about their experiences with, and ratings of, their health care providers and plans, including hospitals, home health care agencies, doctors, and health and drug plans, among others.
- **3. Health Outcomes Survey (HOS)** This CMS survey is a patient-reported outcomes measure used in Medicare managed care. The goal of the Medicare HOS is to gather valid, reliable, and clinically meaningful health status data from the MA program to use in quality improvement activities, pay for performance, program oversight, public reporting, and to improve health.

4. Other Stars specific measurements.

Care for Older Adults - HEDIS



Plan Intervention:

Care for Older Adults (COA) includes a group of assessments intended to serve as additional preventive screenings for adults aged 66 and over.

Advance care planning
Pain assessment

Functional assessment Medication review/list

AmeriHealth Caritas VIP Care is able to assist providers in completing these assessments:

- ✓ Care management is contacting members to complete COA assessments including

 pain, advanced directives and functional status.
- ✓ Pharmacy department is conducting care for older adults medication reviews.
- ✓ Completed COA assessment forms are sent to members PCP's and must be filed in the member records in order to satisfy the HEDIS requirement.

Providers may access blank COA forms for their use on our website under Provider> Resources. A good time to complete these assessments is during the Annual Wellness Visit.

Care for Older Adults - HEDIS



Provider Guidelines - Providers may also satisfy the COA requirement by completing the assessment form or documenting the assessment on a claim using the following codes:

Care for Older Adults (COA)

- Advance CarePlanning
- Functional Status Assessment
- PainAssessment
- MedicationReview

Members 66 years and older who had each of the following during the measurement year:

Advance care planning - Evidence of advance care planning during the measurement year (i.e., advance directive, actionable medical orders, living will, surrogate decision maker).

Functional status assessment - At least one functional status assessment during the measurement year (i.e., ADL, IADL, result of assessment using a standardized functional assessment tool).

Pain assessment – Documentation of at least one pain assessment during the measurement year.

Medication review – any of the following:

- Both of the following on the same date of service during the measurement year:
 - At least one medication review conducted by a prescribing practitioner or clinical pharmacist.
 - The presence of a medication list in the medical record.

CPT/HCPCS/ICD10CM Codes:

Advance Care Planning: 99483, 99497, 1123F, 1124F, 1157F, 1158F, S0257, Z66

Functional Status Assessment: 99483, 1170F, G0438, G0439

Pain Assessment: 1125F, 1126F

Medication Review: 90863, 99483, 99605, 99606, 1160F

Medication List: 1159F, G8427

Transitional Care Management: 99495, 99496

Influenza Vaccine – Consumer Assessment of Healthcare Provider and Systems Survey (CAHPS)



Plan Interventions:

Member incentives, reminder postcards, automated call and text blasts, Care Management Team calls, and partner with providers for flu clinics.

Provider Guidelines:

We ask for your help, as a provider, in helping to ensure your patients receive influenza vaccines. Your role in this effort is critical to help avert the considerable toll that influenza takes on the public's health each year.

Per the CDC, although people 65 years old and older can get any injectable influenza vaccine, there are two vaccines specifically designed for people 65 years old and older:

- The "high-dose vaccine" is designed specifically for people 65 years old and older and contains four times the amount of antigen as the regular flu shot. It is associated with a stronger immune response following vaccination (higher antibody production).
- The adjuvanted flu vaccine, Fluad™, is made with MF59 adjuvant, which is designed to help create a stronger immune response to vaccination.

Influenza Vaccine - CAHPS



Please be reminded that participating providers will be reimbursed 100% of the Medicare allowable for the influenza vaccines, along with the administration code G0008 for your Medicare patients in our plan.

Please reference the CMS Seasonal Influenza Vaccine Pricing website for currently covered vaccines and reimbursement rates:

https://www.cms.gov/Medicare/Medicare-Fee-for-Service-Part-B-Drugs/McrPartBDrugAvgSalesPrice/VaccinesPricing

Diabetes Care - HEDIS



The Diabetes HEDIS measure is now comprised of four individual measures and can be reported using CPT or CPT II codes:

- 1. Hemoglobin A1c Control for Patients with Diabetes (HBD)
- 2. Kidney Health Evaluation for Patients with Diabetes (KED)
- 3. Eye Exam for Patients with Diabetes (EED)
- 4. Blood Pressure Control for Patients with Diabetes (BPD)

Plan Intervention:

Diabetic members are being offered in-home diabetic testing including HbA1C, urine and eye imaging when approved by treating provider. Sending letters to providers and members when tests are missing. Offer HbA1c testing at member events.

Diabetes Care - Hemoglobin A1c Control for Patients with Diabetes (HBD) - HEDIS



Measure Name	Measure Description	Coding Tips/Notes
Hemoglobin A1c Control for Patients with Diabetes (HBD)* *Formerly the Comprehensive Diabetes Care (CDC)-HgbA1c Testing & HgbA1c Result: Control vs. Poor Control	Members 18 – 75 years of age with diabetes (type 1 or type 2) whose hemoglobin A1c (HbA1c) was the following in the Measurement Year (MY): HbA1c control (<8.0%) HbA1c poor control (>9%) At a minimum, the documentation in the medical record must include a note indicating the date when the most recent HbA1c test was performed in the MY and the result or findings. A lower rate in Poor Control (>9%) indicates better performance. Members who meet any of the following criteria are excluded from the measure: In hospice or using hospice services any time in the MY. 66 years of age and older with frailty and advanced illness during the MY. Receiving palliative care any time in the MY. Members who did not have a diagnosis of diabetes in the MY or the year prior AND who had a diagnosis of Diagnosis of Polycystic ovarian syndrome, gestational diabetes, or steroid induced diabetes during the MY or the year prior Non-compliant members may be excluded from the measure with documentation of any of the following: Deceased in the MY.	Coding Tips/Notes CPT Codes: HbA1c Testing: 83036, 83037 HbA1c Less than 7.0: 3044F HbA1c greater than or equal to 7.0 and less than 8.0: 3051F HbA1c greater than or equal to 8.0 and less than or equal to 9.0: 3052F HbA1c greater than 9.0: 3046F

Diabetes Care - Eye Exam for Patients with Diabetes (EED) - HEDIS



Eye Exam for Patients with Diabetes (EED)*

*Formerly the Comprehensive Diabetes Care (CDC)-Eye Exam Members 18–75 years of age with diabetes (type 1 and type 2) who had a retinal eye exam during the Measurement Year (MY), or an exam with a negative result in the year prior to the MY or documentation of bilateral eye enucleation any time prior to 12/31 of the MY.

Members who meet any of the following criteria are excluded from the measure:

- In hospice or using hospice services any time in the MY.
- 66 years of age and older with frailty and advanced illness during the MY.
- Receiving palliative care any time in the MY.
- Members who did not have a diagnosis of diabetes in the MY or the year prior AND who had a diagnosis of Diagnosis of Polycystic ovarian syndrome, gestational diabetes, or steroid induced diabetes during the MY or the year prior.

Non-compliant members may be excluded from the measure with documentation of any of the following:

- Deceased in the MY.
- ** Blindness is not an exclusion for a diabetic eye exam**

<u>Diabetic Retinal Screening Eye Care</u> <u>Professional Only Exam</u>

CPT/HCPCS/CPT-CAT-II Codes:

67028, 67030, 67031, 67036, 67039, 67040, 67041, 67042, 67043, 67101, 67105, 67107, 67108, 67110, 67113, 67121, 67141, 67145, 67208, 67210, 67218, 67220, 67221, 67227, 67228, 92002, 92004, 92012, 92014, 92018, 92019, 92134, 92201, 92202, 92225,92226, 92227, 92228, 92230, 92235, 92240, 92250, 92260, 99203, 99204, 99205, 99213. 99214, 99215, 99242. 99243, 99244, 99245, S0620, S0621, S3000

<u>Primary care Physician Positive</u> exam:

2022F, 2024F, 2026F

<u>Primary care Physician Negative</u> <u>exam:</u>

3072F, 2023F, 2025F, 2033F

Diabetes Care - Kidney Evaluation for Patients With Diabetes (KED) - HEDIS



Kidney Evaluation for Patients With Diabetes (KED)*

*Formerly the Comprehensive Diabetes Care-Monitoring for Nephropathy The percentage of member 18-85 with diabetes (type 1 and type 2) who received a kidney health evaluation, defined by an estimated glomerular filtration rate (eGFR) and a urine albumin-creatinine ration (uACR), during the Measurement Year (MY).

Members who meet any of the following criteria are excluded from the measure:

- In hospice or using hospice services any time in the MY.
- 66 years of age and older with frailty **and** advanced illness during the MY.
- 81 years of age and older with frailty during the MY.
- Receiving palliative care any time in the MY.
- Evidence of End-stage Renal Disease (ESRD) any time during the member's history through 12/31 of the MY.
- Evidence of ESRD or dialysis any time during the member's history through 12/31 of the MY.

Non-compliant members may be excluded from the measure with documentation of any of the following:

- No diagnosis of Diabetes in any setting during the MY or the year prior and who had a diagnosis of polycystic ovarian syndrome, gestational diabetes or steroidinduced diabetes during the MY or the year prior.
- Deceased in the MY

Service dates of Quantitative Urine Albumin Lab Test and Urine Creatinine Lab Test must be four or less days apart.

All three are required:

- 1. Estimated Glomerular Filtration Rate Lab Test - CPT: 80047, 80048, 80050, 80053, 80069, 82565
- 2. Quantitative Urine Albumin Lab Test CPT: 82043
- 3. Urine Creatinine Lab Test CPT: 82570

Diabetes Care - Blood Pressure Control for Patients with Diabetes (BPD) + Controlling High Blood Pressure (CBP) - HEDIS



Plan Interventions:

Our plan is assessed on how well our providers are controlling their patients' (our members') blood pressure through the both of these HEDIS measures. These measures determine the percentage of patients 18 to 85 years of age who had a diagnosis of hypertension and/or diabetes and whose blood pressure (BP) was adequately controlled during the measurement year, based on the following criteria:

 Patients 18 to 85 years of age with or without a diagnosis of diabetes whose BP was less than 140/90 mm Hg.

Only about half of people with high blood pressure have it under control, which means they are at higher risk for heart disease and stroke. Another 1 in 5 adults don't even know they have high blood pressure.

As a plan we offer member incentives, education and a blood pressure cuff benefit. Review medications for compliance and educate members on 90-day refills. Offer to take blood pressure at member events.

Blood Pressure Control for Patients with Diabetes (BPD) + Controlling High Blood Pressure (CBP) - HEDIS



Provider Guidelines:

Before providers can begin to control high blood pressure, it is important to first obtain an accurate blood pressure. Even small inaccuracies of 5 - 10 mm Hg can have considerable consequences. Here are some factors that can affect the accuracy of a blood pressure measures and the magnitude of the discrepancies:

Factor	Magnitude of systolic/diastolic blood pressure discrepancy (mm Hg)
Talking or active listening	10/10
Distended bladder	15/10
Cuff over clothing	5–50/
Cuff too small	10/2-8
Smoking within 30 minutes of measurement	6–20/
Paralyzed arm	2–5/
Back unsupported	6–10/
Arm unsupported, sitting	1-7/5-11
Arm unsupported, standing	6–8/

Blood Pressure Control for Patients with Diabetes (BPD) + Controlling High Blood Pressure (CBP) - HEDIS



The blood pressure measures can be reported using CPT II codes. Below are the CPT II codes that correspond to particular systolic and diastolic blood pressure measurements (select one of each).

Code	Туре	Measure	Description
3074F	CPT II	Controlling Blood Pressure	Most recent systolic blood pressure less than 130 mm Hg
3075F	CPT II	Controlling Blood Pressure	Most recent systolic blood pressure 130-139 mm Hg
3077F	CPT II	Controlling Blood Pressure	Most recent systolic blood pressure greater than or equal to 140 mm Hg
3078F	CPT II	Controlling Blood Pressure	Most recent diastolic blood pressure less than 80 mm Hg
3079F	CPT II	Controlling Blood Pressure	Most recent diastolic blood pressure 80-89 mm Hg
3080F	CPT II	Controlling Blood Pressure	Most recent diastolic blood pressure greater than or equal to 90 mm Hg

Colorectal Cancer Screening - HEDIS



Plan Intervention:

Working with lab vendors to offer members in-home screening kits.

Provider Guidelines:

Colorectal
Cancer
Screening
(COL)

Members 50-75 years of age who had appropriate screening for colorectal cancer, which includes:

- Fecal occult blood test (FOBT) during the measurement year.
- Flexible sigmoidoscopy or CT Colonography during the measurement year or four years prior to the measurement year.
- Colonoscopy during the measurement year or nine years prior to the measurement year.
- FIT-DNA test during the measurement year or two years prior to the measurement year.

Note: Digital rectal exams (DRE) and FOBT tests performed in an office setting or performed on a sample collected via DRE do not meet measure specifications.

Flexible Sigmoidoscopy CPT/HCPCS Codes:

45330, 45331, 45332, 45333, 45334,45335, 45337, 45338, 45339, 45340, 45341, 45342, 45345, 45346, 45347, 45349, 45350, G0104

Colonoscopy CPT/HCPCS Codes:

44388, 44389, 44390, 44391, 44392, 44393, 44394, 44397, 44401, 44402, 44403, 44404, 44405, 44406, 44407, 44408, 45355, 45378, 45379, 45380, 45381, 45382, 45383, 45384, 45385, 45386, 45387, 45388, 45389, 45390, 45391, 45392, 45393, 45398, G0105, G0121

CT Colonography CPT Codes:

74261, 74262, 74263

FIT-DNA CPT/HCPCS Codes:

81528, G0464

FOBT Lab Test CPT/HCPCS Codes:

82270, 82274, G0328

Breast Cancer Screening - HEDIS



Plan Intervention:

Receive orders for non-compliant members and do member outreach campaigns to assist members scheduling mammograms. Send out reminder postcards.

Provider Guidelines:

Breast Cancer Screening (BCS)	Women 50-74 years of age who had a mammogram to screen for breast cancer during the measurement year or the two years prior to the measurement year.	Mammography CPT/HCPCS Codes: 77055, 77056, 77057, 77061, 77062, 77063, 77065, 77066, 77067, G0202, G0204, G0206
	 Based on claim for mammography only. Biopsies, breast ultrasounds and MRIs are not included. Excludes women with documented mastectomy. 	

Osteoporosis Management in Women Who Had a Fracture - HEDIS



Plan Intervention:

Letters to providers on members who are high-risk for falls. Encouraging Bone Mineral Density testing and/or medication prior to the 6 month post fracture date - going out to new members monthly. Meet with Pharmacy to review/discuss each member in the measure and outreach to non-compliant members.

Provider Guidelines:

Osteoporosis
Management in
Women Who Had a
Fracture (OMW)

Women 67-85 years of age who suffered a fracture and who had either a bone or mineral density (BMD) test or prescription for a drug to treat osteoporosis in the six months after the fracture (fractures of finger, toe, face and skull are not included in this measure)

Members who meet any of the following criteria are excluded from the measure:

- In hospice or using hospice services in the measurement year (MY).
- Receiving palliative care any time in the MY.
- Deceased in the MY.

HEDIS rates are based on pharmacy (medication) claims or Bone Mineral Density Tests.

Medications:

- Abaloparatide
- Alendronate
- Alendronate-cholecalciferol
- Denosumab
- Ibandronate
- Raloxifene
- Risedronate
- Romosozumab
- Teriparatide
- Zoledronic acid

Bone Mineral Density Tests CPT Codes:

76977, 77078, 77080, 77081, 77085, 77086

Transition of Care (TRC) - HEDIS



CMS understands the importance of providing transition of care services when a member is discharged from a hospital. This new measure looks at the members 18 years of age and older who had an inpatient discharge for which each of the following occurred:

- 1. Notification of Inpatient Admission Documentation must include evidence of receipt of notification of inpatient admission on the day of admission through the 2 days following admission.
- 2. Receipt of Discharge Information Documentation must include evidence of receipt of discharge information on the day of discharge through the 2 days following discharge.
- **3.** Patient Engagement after Inpatient Discharge Documentation must include evidence of patient engagement within 30 days following discharge.
- **4. Medication Reconciliation Post-Discharge** Documentation in the outpatient medical record must include evidence of medication reconciliation and the date it was performed by a prescribing practitioner (including physician assistant), clinical pharmacist or registered nurse, as documented on the date of discharge through 30 days after discharge (31 total days).

Transition of Care (TRC) - HEDIS



Patient Engagement Indicators:

- Outpatient CPT: 99201, 99202, 99203, 99204, 99205, 99211, 99212, 99213, 99214, 99215, 99241, 99242, 99243, 99244, 99245, 99341, 99342, 99343, 99344, 99345, 99347, 99348, 99349, 99350, 99381, 99382, 99383, 99384, 99385, 99386, 99387, 99391, 99392, 99393, 99394, 99395, 99396, 99397, 99401, 99402, 99403, 99404, 99411, 99412, 99429, 99455, 99456, 99483
- Outpatient HCPCS: G0402, G0438, G0439, G0463, T1015
- Telephone Visits CPT: 98966, 98967, 98968, 99441, 99442, 99443
- Transitional Care Management Services CPT: 99495, 99496
- Online Assessments CPT: 98969, 98970, 98971, 98972, 98972, 99421, 99422, 99423, 99444, 99457, 99458
- Online Assessments HCPCS: G0071, G2010, G2012, G2061, G2062, G2063

Medication Reconciliation Post-Discharge Indicators:

- Medication Reconciliation Encounter CPT: 99483, 99495, 99496
- Medication Reconciliation Intervention CPT-CAT-II: 1111F

The Notification of Inpatient Admission and Receipt of Discharge Information has no administrative reporting option. They are based on medical record review only.

Medicare Stars Medication Adherence Measures - Non-HEDIS



Medication	Percentage of plan members with a	Includes Cholesterol (Statin)
Adherence for	prescription for a cholesterol medication (a	Medications
Cholesterol –	statin drug) who fill their prescription often	 Atorvastatin
statins	enough to cover 80 percent or more of the	 Fluvastatin
	time they are supposed to be taking the	Lovastatin
	medication during the measurement year.	 Pitavastatin
		 Pravastatin
		 Rosuvastatin
		 Simvastatin
Statin Use in	Percentage of plan members with diabetes	Includes Cholesterol (Statin)
Persons With	who take the most effective cholesterol-	Medications
Diabetes	lowering (statin) drugs. Members who	 Atorvastatin
	have a prescription for at least two	Fluvastatin
	diabetes medication fills and who received	Lovastatin
	a statin medication fill during the	 Pitavastatin
	moasuromont voar	Due ve et et in
	measurement year.	 Pravastatin
	measurement year.	PravastatinRosuvastatin

Medicare Stars Medication Adherence Measures - Non-HEDIS - continued



Medication	Percentage of plan members with a	Includes Diabetes Medication Types:
Adherence for	prescription for diabetes medication who	Biguanides
Diabetes	fill their prescription often enough to	Sulfonylureas
Medication	cover 80 percent or more of the time they are supposed to be taking the medication during the measurement year. Members/patients who take insulin are	 Thiazolidinediones Dipeptidyl peptidase-IV (DPP-IV) inhibitor Incretin Mimetics Meglitinides
	not included.	Sodium glucose cotransporter 2 (SGLT2) inhibitors
Medication	Percentage of plan members with a	Includes Hypertension (Renin
Adherence for	prescription for a blood pressure	Angiotensin System (RAS) Antagonist)
Hypertension (RAS	medication who fill their prescription	Medication Types:
antagonists)	often enough to cover 80 percent or more of the time they are supposed to be taking the medication during the measurement year.	 Angiotensin-converting enzyme (ACE) inhibitors Angiotensin receptor blockers (ARB) Direct Renin Inhibitors

Urinary Incontinence – Health Outcomes Survey (HOS)



UI, which can be associated with decreased quality of life, affects up to 30% of elderly people; and 85% of long-term care facility residents. However, the true incidence of this disorder may be underestimated due to the social stigma of UI or the assumption that UI is a normal part of aging. On the HOS survey beneficiaries are asked four questions about UI. Two questions asked are about conversations beneficiaries have had with their doctors:

- 1. Have you ever talked with a doctor, nurse, or other health care provider about leaking of urine?
- 2. There are many ways to control or manage the leaking of urine, including bladder training exercises, medication, and surgery. Have you ever talked with a doctor, nurse, or other health care provider about any of these approaches?

Because UI is often a sensitive and embarrassing topic for many patients, they may not initiate the discussion if they are experiencing issues with UI. Therefore, we are looking to our providers to start these conversations with our members, which in turn may help them feel more comfortable discussing these issues. **Simply ask them, "Have you ever leaked urine?"** This simple question may be all it takes to reduce their risk of getting UTIs, suffering from depression, or being institutionalized, and may just result in their having an overall better quality of life.

Other Plan Interventions



- Member Outreach Campaigns -
 - Phone Messaging Blasts Flu, Pneumonia, Screenings
 - Text Message Reminders Conditions and Newly Discharged Members
 - Postcard Reminders Flu, Pneumonia, Screenings
 - Health Fairs offering flu shots and screenings
 - Member Incentives
- Provider Performance Reports Sent to all PCPs who have members assigned to them
- Record Collection Accessing internal member records to meet Care Gaps

Our **Quality Management** department has many ongoing initiatives to improve health outcomes for our members, including notifying providers of at-risk members.

✓ If you would like to work with Quality Management or have any questions about **HEDIS or any other Star** measures, please contact our Quality Department directly by phone at 1-215-937-8115 or email at VIPQuality@amerihealthcaritas.com.

Provider Performance Reports



Improving the health and well-being of our members is the mission of AmeriHealth Caritas VIP Care. You are a valued provider, and we are honored to partner with you toward improving the health of our members.

In order to help achieve this goal AmeriHealth Caritas VIP Care generates Provider Performance Reports and HEDIS non-compliant member lists for your review. This notice serves as a reminder to look for these reports in your mail towards the end of each month. These reports are also available on NaviNet for you to review anytime. Please use the following steps to review the reports in NaviNet:

- 1. Under the Report Inquiry workflow options choose "Administrative Reports".
- 2. Choose "PCP Performance Report Card" from the drop-down menu and hit select.
- 3. Under Choose a "Provider Group" locate your office/group from the drop-down menu.
- 4. Under "Select Report Type" select "Current" and hit Search.
- 5. Open the PCP Performance Report Card when prompted.

Please note the reports on NaviNet are refreshed by the 20th of each month.

Keystone First VIP Choice 109

Medicare Advantage Risk Adjustment



Medicare Advantage Risk Adjustment



What is risk adjustment?

- Risk adjustment is method used by the Centers for Medicare & Medicaid Services (CMS) to account for the overall health and expected medical costs of each individual enrolled in a Medicare Advantage (MA) plan.
- CMS uses this method to pay MA plans on a capitated basis for medical care and separately for prescription drug benefits per beneficiary.
- Risk adjustment accounts for beneficiary differences by adjusting these capitated payments (*more or less*) to the MA plan. Payments reflect the specific characteristics of each enrolled beneficiary, including demographics, Medicaid eligibility, and health status.

Why is risk adjustment done?



- To accurately reflect the health of each MA plan's membership.
- To ensure MA the plans have adequate resources to reimburse providers treating MA beneficiaries.
- So MA plans can rely on predictable and actuarially sound payments from CMS in order to provide enough resources to treat and manage all beneficiaries.

What methodology is used for risk adjustment?



- CMS uses a disease model to determine a risk "score" for each member. The
 model takes individual diagnosis codes and combines them into broader
 diagnosis groups, which are then refined into Hierarchical Condition
 Categories (HCCs). HCCs, together with demographic factors such as age and
 gender, are used to predict beneficiaries' total care costs.
- This system is prospective, which means it uses a beneficiary's diagnoses from one year to calculate a risk adjustment factor used to establish a payment for the following year.
- Each January starts a "clean slate" for HCCs. A non-resolving chronic condition diagnosis (such as diabetes) must be reported on a claim denoting a face-to-face visit with an acceptable type of provider, in an acceptable setting, at least once during the calendar year. If it is not reported this is called "falling off".

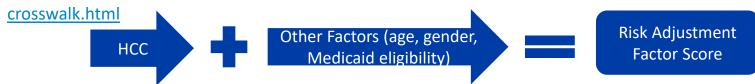
Understanding Hierarchical Condition Categories (HCCs)



- Implemented by CMS in 2003.
- Measures the disease burden that includes 86 HCC categories, which are groups of clinically related diagnosis (ICD-10) codes with similar cost implications.
- The HCC model is made up of 10,000+ ICD-10 codes that typically represent costly, **chronic** diseases such as:
 - ✓ Diabetes
 - ✓ Chronic kidney disease
 - ✓ Congestive heart failure

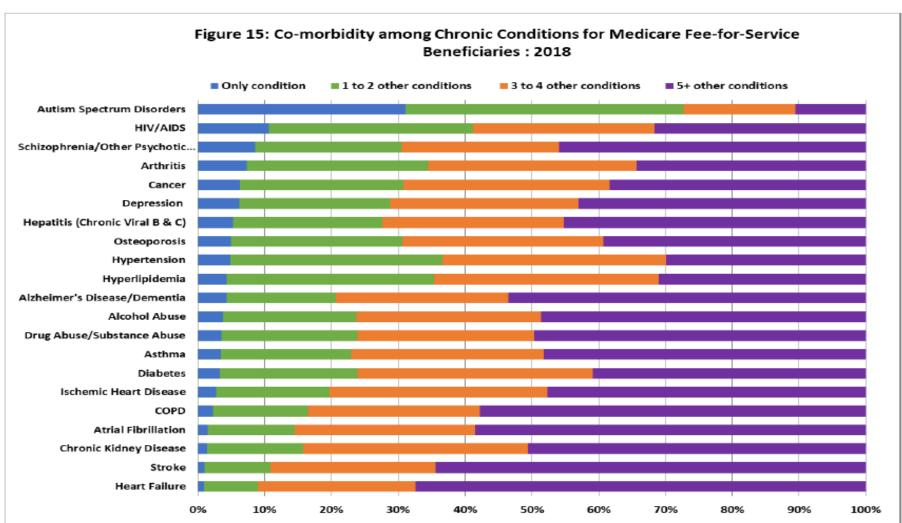
- ✓ Chronic obstructive pulmonary disease
- ✓ Malignant neoplasms
- ✓ Some acute conditions (MI, CVA, hip fracture)

• ICD 10 to HCC Crosswalk resource: https://www.nber.org/data/icd-hcc-crosswalk-icd-rxhcc-



Percent of Co-Morbidities





^{*}Example: Heart failure – Only = 1%, 1 to 2 = 9%, 3 to 4 = 26%, 5+ = 64%

How can this help beneficiaries?

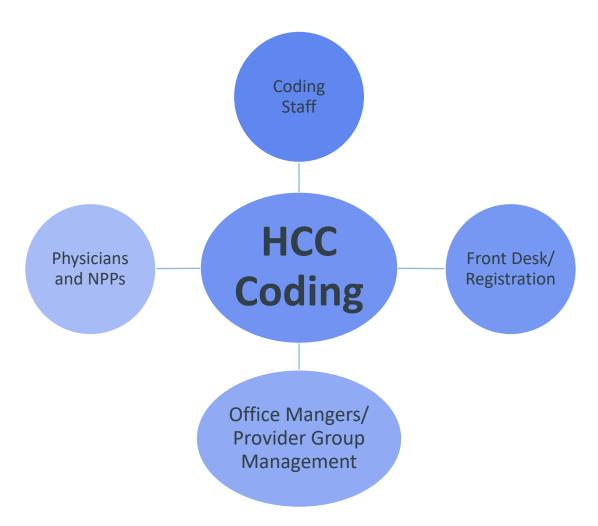


Risk adjustment is much more than a regulatory requirement. It actually improves quality of care in several ways. Accurate identification of patient health status allows us to:

- Understand patient needs, so new programs and interventions can be developed.
- Identify high-risk patients for disease and intervention management programs.
- Ensure that chronically ill beneficiaries receive the most clinically appropriate care.
- Integrate clinical efforts with clinics and provide more robust data.

Who in the provider's office influences HCC coding?





How can provider's help?



To comply with CMS regulations, provide the best and most efficient service to your patients, and receive appropriate reimbursements, here are some steps you can take:

- Master HCC coding Providers should become familiar with the principals of risk adjustment and the impact it has on the health care system.
- Understand your patient population If you serve Medicare patients, it's more than likely many of them have been diagnosed with diabetes, vascular disease, or one or more of the other most common HCC diagnoses. Take a look at your patients and determine who belongs in what diagnosis category.
- Capture comorbidities Because risk adjustment is dependent on diagnosis coding, it is very important that all chronic, acute, and status conditions are documented during each face-to-face encounter.
- Focus on accuracy All diagnosis codes should be coded to the highest specificity and all encounters should be submitted to the health plan.

How can provider's help (cont.)?



Medical Records -

- ✓ Document clearly and concisely how the conditions coded were assessed, monitored, or treated, or how they affected the patient's care or your medical decision-making during the visit.
- ✓ Make sure all medical record entries have a valid signature with credentials (e.g., "M.D.,") and dates for each encounter per CMS guidelines.
- ✓ Become familiar with standard coding principals for your specialty and make sure that all reported diagnosis codes are clearly supported in the medical record to protect from audits and potential fraud.
- Report every year The CMS risk adjustment model is built on reviewing a
 previous year's health status to predict the following year's health expenses.
 That means physicians and practices must report their information every year.
 Get in the habit of using HCC codes and submitting accurate information in a
 timely fashion.



Documentation Requirements – MEAT vs TAMPER



MEAT

- Monitor signs, symptoms, disease progression/regression
- Evaluate test results, medication effectiveness, response to treatment
- Assess ordering tests, discussion, review of records, counseling, refer to another provider
- Treat medications, therapies, other modalities

TAMPER

- Treat medications, therapies, other modalities
- Assess ordering tests, discussion, review of records, counseling
- Monitor signs, symptoms, disease progression/regression
- Plan what is being done about the patient's condition
- Evaluate test results, medication effectiveness, response to treatment
- Refer sending the patient to another provider for treatment of the condition

At least <u>one</u> element of MEAT/TAMPER must be documented for each coded condition to qualify for HCC

Key Points for Documentation



Diagnosis(es) must be:

- Reported at least once each year
- Captured in a face-to-face setting
 - Telehealth by video qualifies
 - Telehealth by audio only does not qualify
- Documented in the health record with appropriate identification, date, and provider signature

Examples:

- OK to capture:
 - Acute conditions that receive care and management during the encounter
 - Chronic conditions, as long as there is continued treatment and care
- Not OK to capture:
 - Conditions that have resolved or are no longer receiving treatment

Risk Adjustment Most Commonly Missed Conditions



- Diabetes without complications
- Depression
- Unspecified conditions
- Status conditions T.O.A.D conditions
 - Transplant
 - Ostomy
 - Amputation
 - Dialysis

Risk Adjustment Common Errors



Common errors in high-risk diagnoses that are reported, but not validated in medical documentation:

- Cancer Codes as Active/Current vs. History of
- Acute Stroke in outpatient setting vs. History of with residual effects
- Acute Heart Attack in outpatient setting vs. Old Myocardial Infarction
- Embolism No current medication or treatment documented
- Behavioral Health Major Depressive Disorder Over coding with no current treatment or medication documented
- Mis-keyed diagnosis codes ICD-9 diagnosis code 250.00 Diabetes Without Complication transposed as diagnosis code 205.00 Metastatic Cancer and Acute Leukemia

Risk Adjustment Most Commonly Diagnosed Conditions



	Risk Adjusment Most Commonly Diagnosed Conditions
1.6%	Hemiplegia/Hemiparesis
1.8%	Sepsis, Septicema, SIRS, Shock
2.2%	• Ischemic or Unspecified Stroke
2.5%	Seizures and Convulsions
2.5%	Cardio-Respiratory Failure/Shock
3.4%	•Acute Renal Failure
3.5%	Other Significant Endocrine and Metabolic Disorders
3.6%	Drug/Alcohol Dependence
4.0%	•Angina Pectoris
4.8%	Coagulation Defects/Other Specified Hematologic Disorders
5.1%	Breast/Prostate/Colorectal & Other Cancers/Tumors
6.5%	Rheumatic Arthritis/Inflammatory Connective Tissue Disorder
8.5%	Diabetes without complications
11.3%	Major Depressive, Bipolar, Paranoid Disorder
11.4%	Specified Arrhythmias
14.0%	•COPD
18.7%	Vascular Disease
19.7%	Diabetes with Chronic Complications

Risk Adjustment Data Validation (RADV) Audits



RADV audits ensure that health plans are not overstating how sick patients are in order to receive a higher risk-adjusted payment. The audits check to see if HCC codes submitted by MA plans are supported by the member's medical record.

- RADV audits validate the accuracy of diagnoses submitted by MA plans.
- Medicare and Medicaid require annual RADV audits.
- If you treated a member whose name appears in a RADV audit, you provide the requested medical records to the MA plan.
- Success = accurate chart notes to support every chronic condition reported.
- Average error rate nationally is 20–30%.

Medicare Advantage Plans are Here to Stay



- 26+ million Medicare beneficiaries are in a MA plan nationwide (42%)
- This number will increase over time partly because MA plans:
 - Focus on preventive care and early intervention and are incentivized to provide high-value care to keep beneficiaries healthy and minimize disease progression.
 - > Develop innovative models, such as care and disease management programs.
 - Address chronic diseases by encouraging providers to identify, manage, and treat chronic illness in innovative cost-effective ways, producing high-quality outcomes.
 - Experience a more clinically appropriate use of health care services than beneficiaries in Fee-for-Service (FFS) Medicare. For example, MA beneficiaries:
 - ✓ Experience lower incidence of emergency services, hospital admissions and readmissions, and receive fewer hip and knee replacements.
 - ✓ Are 20% more likely to have an annual preventive care visit, have improved PCP services and higher rates of screening and outcome metrics for chronic diseases.

Why Risk Adjustment is Here to Stay



- MA plans are here to stay.
- Healthcare industry is moving from a fee-for-service to a pay-per-performance system – Value-based contracting.
- Is also being used under ACA and Medicaid so it affects more than just Medicare patients.
- Documentation and coding will increasingly drive reimbursement, quality measures, and medical home models.

Disability Competency Training for Medical, Behavioral, and Pharmacy Providers

A quick guide on Disability Competency Training for Medical, Behavioral, and Pharmacy providers



What is a Disability?



Disability is the consequence of an impairment that may be:

- Physical
- Cognitive
- Mental
- Sensory
- Emotional
- Developmental
- Or some combination of these

A disability may be present from birth or occur during a person's lifetime.

The Disability Experience



14% of adult in the U.S. have a disabling condition resulting in complex activity limitations which make them more likely to:

- ✓ Live in poverty.
- ✓ Experience material hardship.
- ✓ Have food insecurities.
- ✓ Not get needed medical or dental care.
- ✓ Not being able to pay rent, mortgage, and utility bills.

This population is:

- ✓ Disproportionately represented in racial and ethnic minority groups.
- ✓ Growing in numbers as the population ages and with technological advancements in care.

The Disability Experience



People with disabilities are more likely to:

- -Experience difficulties or delays in getting the health care they need.
- -Not have had an annual dental visit.
- -Not have had a mammogram in the past 2 years.
- -Not have had a Pap test within the past 3 years.
- -Not engage in fitness activities.
- -Have high blood pressure

Source: Healthy People 2020 website http://www.healthypeople.gov/2020/topicsobjectives2020/nationalsnapshot.aspx?topicId=9

The Healthcare of Individuals with Disabilities



Care is at times:

- -Reactive.
- -Fragmented.
- -Inaccessible.
- -Standardized / uniform.

Resulting in:

- -Avoidable costs, both human and financial.
- -Misaligned incentives, leading to increasing costs.
- -Ineffective or nonexistent primary care.

Disability Competent Care and Providers



Providers of health care should understand the member's:

- 1. Experience of being disabled.
- 2. Disability itself clinically.
- 3. Functional limitations due to the disability.

The AmeriHealth Caritas VIP Care Member Rights



AmeriHealth Caritas VIP Care Members all need and expect:

- -Right care.
- -Right place.
- -Right time.

The AmeriHealth Caritas VIP Care Member's Access to Healthcare



These rights are achieved by providing:

Availability - Ability to get needed services in a timely manner.

Awareness - Awareness of specific services.

Access to Care - Ability to access available care.

AmeriHealth Caritas VIP Care Primary Care Requirements



Responsive Primary Care is the practice of providing timely access to care and services in a variety of settings:

- Enhanced primary care with flexible and extended hours that will assist members in accessing care.
- ➤ 24/7 urgent and emergent care for members.
- Access to informed and knowledgeable clinicians with electronic health records capability.
- Focus on early intervention to prevent complication or exacerbation of chronic conditions.
- Active participation in the Interdisciplinary Care Team with aggressive transition planning and follow-up.
- Accessible physical facilities, with essential adaptive equipment and flexible scheduling.

Barriers for the Members with Disabilities



Appropriate access to health care for members with disabilities involves addressing additional barriers:

- 1. Attitude.
- 2. Communication.
- 3. Office Location Accessibility.
- 4. Physical Barriers to Care / Equipment access.
- 5. Navigating the Healthcare Setting
- 6. Behavioral Health Barriers

Without Appropriate Accessibility



Members with disabilities can experience:

- -Frustration.
- -Fatigue.
- -Failure.
- -Fear.

Poor Quality:

- -Lack of care.
- -Delayed diagnosis.
- -Deteriorating health.

Attitude - The Social Model of Disability



Many people have beliefs, biases, prejudices, stereotypes and fears regarding disability, known as ableisms.

Providers need to be aware of their 'ableism':

- -Ingrained perceptions which can affect interactions
- -Impact the care offered or provided

"Stereotypes are based on assumptions that run deep in our culture — so deep that they can slip by unnoticed unless our awareness is continually sharpened & refined". - Matina S. Horner

Attitude



Common stereotypes & beliefs about people with disabilities include that they are:

- Sick.
- Fragile.
- Unable.
- Helpless.
- Depressed.
- Asexual.

- Outcasts.
- Need charity and welfare.
- Lack skills & talents.
- Homebound.
- Biologically inferior.
- Mentally weak.

Attitude - Allowing it to Affect the Member



- -"There is no reason for someone like you to be tested for AIDS."
- -"But this is an ambulatory care clinic."
- -"My, aren't you cute."
- -"It's best you not have children."
- -"You don't have to worry about osteoporosis because you can't walk."
- -"Getting a mammogram is hard for you so you can just skip it."

Communication



Two aspects of communication:

- Engagement and listening
- Using the right auxiliary aids and services to accommodate for limitations of:
 - Hearing
 - Sight
 - Comprehension

Communication



Usable formats:

- -Braille
- -Large print
- -Text (disk)
- -Audio

Communicating Effectively



Examples of effective directions when prescribing:

- Take in the morning
- Take at bedtime
- Take 3 times a day with meals
- Place drops in lower eyelid

Use teach back techniques to ensure the member understands their prescription instructions

Communicating Effectively - What is CLAS?



Culturally and Linguistically Appropriate Services (CLAS) addresses the needs of racial, ethnic, and linguistic population groups based on:

Title VI of the Civil Rights Act of 1964:

"No person in the United States shall, on ground of race, color or national origin, be excluded from participation in, be denied the benefits of, or be subjected to discrimination under any program or activity receiving federal financial assistance."

Office of Minority Health's National CLAS Standards:

Organized into 4 categories:

- Principal Standard
- Governance, Leadership, and Workforce
- Communications and Language Assessment
- Engagement, Continuous Improvement, and Accountability

AmeriHealth Caritas VIP Care CLAS Program



- Associate education and training.
- Provider education and outreach.
- Service delivery and member outreach.



Interpretation Services





Free language services

Call Member Services

1-866-533-5490

Or the 24 Hour Nurse Help Line

1-855-809-9199 to be connected.

Office Location Accessibility



Office Location Accessibility

- Providers offices must be aware and able to communicate public transportation options for members.
- Parking options will include the ADA number of approved handicap parking stalls relative to the building capacity.
- Curb ramps or slopes for pedestrian walkways.
- Automatic doors openers.

Physical Barriers to Care / Equipment Access



Healthcare facilities will utilize accessible office furniture and clear and accessible signage such as:

- Front desk accessibility.
- Permanent signs for handicap accessible areas.
- Flashing alarm systems.
- Visual doorbells and other notification devices.
- Volume control telephones.
- Assistive listening systems.
- Raised character and braille elevator controls.

Physical Barriers to Care / Equipment Access



Attention needs to be given to barriers in the delivery of care.

- Accessible Exam Rooms.
 - Entry Doors.
 - Clear Floor and Turning Space.
- Adjustable and Accessible Exam tables.
- Transferring Equipment.
- Accessible Scales.
- Accessible Radiological and Mammography devices.

Physical Barriers to Care / Equipment Access



Attention needs to be given to accessing settings of care – from the micro to the macro.

- Maneuvering within exam rooms
- Maneuvering within offices
- Accessing the office
- Accessing to the building in the community
- People will need to know about the level of physical access that they should expect.

Physical Barriers - Accommodating the Members with Disabilities



Providers will ensure member specific accommodations from the moment an individual enters the healthcare delivery system.

Examples include:

- Schedule longer appointment.
- Use lift for transfers.
- Use life team for transfers.
- Use hi/low table located in specific rooms.
- Use accessible scale.
- Use ASL interpreter.
- Use assistive listening device.

Reviews of Provider Offices



On-site reviews of provider offices found instances of deficiencies including:

- No height-adjustable exam table.
- No accessible weight scale.
- Inaccessible buildings.
- The inability to transfer a member from a wheelchair to an examination table.

Gynecology had the highest rate of inaccessibility for members.

Source: Resources for Integrated Care website https://www.resourcesforintegratedcare.com

Navigating the Healthcare Setting



Patient Navigation is defined as the process(es) by which patients and/or their health caregivers move into and through the multiple parts of the health care enterprise in order to gain access to and use its services in a manner that maximizes the likelihood of gaining the positive health outcomes available through those services. Providers can assist in this process by:

- Assisting members with billing/insurance questions
- Obtain all necessary referrals/authorizations
- Keeping them informed about their medical conditions and available treatment options
- Providing them interpretative services if needed

Behavioral Health Barriers



Common behavioral health barriers

- Too depressed / anxious / paranoid to leave the home.
- Stigma of receiving behavioral health care.
- Psychosocial stressors overwhelming the patient.
- Not feeling welcome at the provider office.
- Lack of identification of co-morbid conditions.
- Fragmented funding.
- Lack of collaboration between medical and behavioral health providers.

Behavioral Health Crisis Prevention



Expect and plan for crises and setbacks; it is part of the recovery process.

Develop a safety plan to identify triggers to decompensation, actions to minimize the triggers and actions to take when those triggers occur.

Identify and engage natural and formal supports as part of the safety plan.

- Who can the person call?
- Who can come to the home to care for children / pets if person needs to be hospitalized?
- Who can take member to the ER?

Behavioral Health Crisis Treatment



DO:

- Ensure that the space is safe for you and the person; no weapons or items that can be
 easily used to threaten / hurt self / others. Assess safety of yourself and the person
 constantly.
- Communicate calmly and softly.
- Communicate warmth; show that you care; smile; open body language.
- Establish a relationship: introduce yourself; ask them what they want to be called.
- Use closed ended questions and explain why you are asking it; stop asking questions
 if person becomes agitated.
- Use active listening skills.
- Speak to the person respectfully: be polite, do not make assumptions about their character or issues, do not over praise; use positive language.

Behavioral Health Crisis Treatment



DO NOT:

- Demand they listen or obey you.
- Become agitated or loud.
- Force them to share details or stories with you.
- Give simple reassurances like "everything will be fine".
- Tell them what should feel or do.
- Make promises you cannot keep.

Behavioral Health – Post Crisis



- 1. Evaluate safety plan; what worked, what did not (avoid blaming, just identify); tweak safety plan as needed.
- 2. Re-engage member in treatment process.
- 3. Ensure person knows that this does not mean their recovery process is completely derailed; crisis is part of the recovery process and it was expected. Goals is to get back into the plan as soon as possible.

Person-Centered Planning



- The member / caregiver knows their issues best and should be in control of all aspects of treatment planning, including:
 - Who is on their treatment team.
 - Preferred site for appointments and meetings.
 - Goals and interventions.
 - What success looks like.
- Focus is on engaging the member / caregiver and empowering them to lead the treatment team.

Self-Determination



- Member determines what recovery / success looks like for them.
- Member / Caregiver knows their situation best and therefore are the best able to identify goals and interventions that will work for them / their family.
- Empowering individuals to lead their treatment.
- Providing supports to help the member reach their own vision for success.

Independent Living Philosophy



- Belief that people with disabilities have a common history and a shared struggle and that we are a community and culture that will advance further banded together.
- Emphasis on consumer control people with disabilities are the best experts on their own needs.
- People respond better to treatment when they can remain in their community and connected to their natural supports.
- People with disabilities do not see themselves as problems to be solved and ask only for the same human and civil rights enjoyed by others.

Guiding Principles of the Recovery Model



- There are many pathways to recovery.
- Recovery is self-directed and empowering.
- Recovery involves a personal recognition of the need for change and transformation.
- Recovery is holistic.
- Recovery has cultural dimensions.
- Recovery exists on a continuum of improved health and wellness.

Guiding Principles of the Recovery Model



- Recovery is supported by peers and allies.
- Recovery emerges from hope and gratitude.
- Recovery involves a process of healing and self-redefinition.
- Recovery involves addressing discrimination and transcending shame and stigma.
- Recovery involves (re)joining and (re)building a life in the community.
- Recovery is a reality. It can, will, and does happen.



Is it OK to examine a member who uses a wheelchair in the wheelchair, because the member cannot get onto the exam table independently?

Generally no. Examining a member in their wheelchair usually is less thorough than on the exam table, and does not provide the member equal medical services.



Can I tell a member that I cannot treat her because I don't have accessible medical equipment?

No. Providers may not deny service to a member whom you would otherwise serve because she has a disability.



Is it OK to tell a member who has a disability to bring along someone who can help at the exam?

No. If a member chooses to bring along a friend or family member to the appointment, they may. However, a member with a disability, just like other individuals, may come to an appointment alone, and the provider must provide reasonable assistance to enable the individual to receive the medical care.

The provider should ask the member if he or she needs any assistance and, if so, what is the best way to help.



If the member does bring an assistant or a family member, do I talk to the member or the companion? Should the companion remain in the room while I examine the member and while discussing the medical problem or results?

You should always address the member directly, not the companion, as you would with any other member. Just because the member has a disability does not mean that he or she cannot speak for him or herself or understand the exam results. It is up to the member to decide whether a companion remains in the room during your exam or discussion with the member.



Can I decide not to treat a member with a disability because it takes me longer to examine them, and AmeriHealth Caritas VIP Care won't reimburse me for the additional time?

No, you cannot refuse to treat a member who has a disability just because the exam might take more of your or your staff's time. Some examinations take longer than others, for all sorts of reasons, in the normal course of a medical practice.



I have an accessible exam table, but if it is in use when a member with a disability comes in for an appointment, is it OK to make the member wait for the room to open up, or else use an exam table that is not accessible?

Generally, a member with a disability should not wait longer than other members because they are waiting for a particular exam table. If the member with a disability has made an appointment in advance, the staff should reserve the room with the accessible exam table for that member's appointment. The receptionist should ask each individual who calls to make an appointment if the individual will need any assistance at the examination because of a disability. This way, the medical provider can be prepared to provide the assistance and staff needed. Accessibility needs should be noted in the member's chart so the provider is prepared to accommodate the member on future visits as well.



In a doctor's office or clinic with multiple exam rooms, must every examination room have an accessible exam table and sufficient clear floor space next to the exam table?

Probably not. The medical care provider must be able to provide its services in an accessible manner to individuals with disabilities. In order to do so, accessible equipment is usually necessary. However, the number of accessible exam tables needed by the medical care provider depends on the size of the practice, the member population, and other factors.



If I lease my medical office space, am I responsible for making sure the examination room, waiting room, and toilet rooms are accessible?

Yes. Any private entity that owns, leases or leases to, or operates a place of public accommodation is responsible for complying with Title III of the ADA. Both tenants and landlords are equally responsible for complying with the ADA.

Conclusion



Access to care enables quality of care... and it's the law!

Engage and listen to the consumer – they will often know how to address the barrier

Real access is not just installation!





All images are used under license for illustrative purposes only. Any individual depicted is a model.

More than 30 YEARS of making care the heart of our work.

